
## Brindley Edge

Coventry







## Brindley Edge Coventry

A brand-new collection of 2, 3 & 4-bedroom homes in the quaint Hawkesbury Village near Longford, Coventry.

Situated on the edge of Coventry, Brindley Edge has everything you need to put down roots and live comfortably in the heart of England.

The village has all the important local essentials like a general store, café and a garage, as well as inviting country pubs like The Greyhound Inn that overlooks the canal and for families there's a selection of good and outstanding Ofsted rated schools in the area.

For days and nights out, Coventry and its many bars, restaurants, shops and clubs is only a 20-minute drive or bus trip away and can be reached even quicker via train from the nearby station in Bedworth.

Travel to the rest of the UK is made simple, with the M1, M6, M40, M45 and M69 all being within easy reach. Close by, Coventry train station offers opportunities to visit London, Birmingham, Manchester, Glasgow and Edinburgh.

### Brindley Edge

Stockley Road, Hawkesbury Village, Longford, CV6 6QY | 01234 958310

Linden



This plan has been produced for home identification purposes only and is not to scale. The development layout, landscaping and tenure of all dwellings may be subject to change throughout the course of the development. Finishes and materials may vary from those shown on the plan. Please check the details of your chosen plot and housetype with the sales consultant. Development layout plan correct at time of production.

# **Brindley Edge**Coventry

Development layout

#### 4 bedroom home

- The Grainger
- The Pembroke
- The Mylne Plus

#### 3 bedroom home

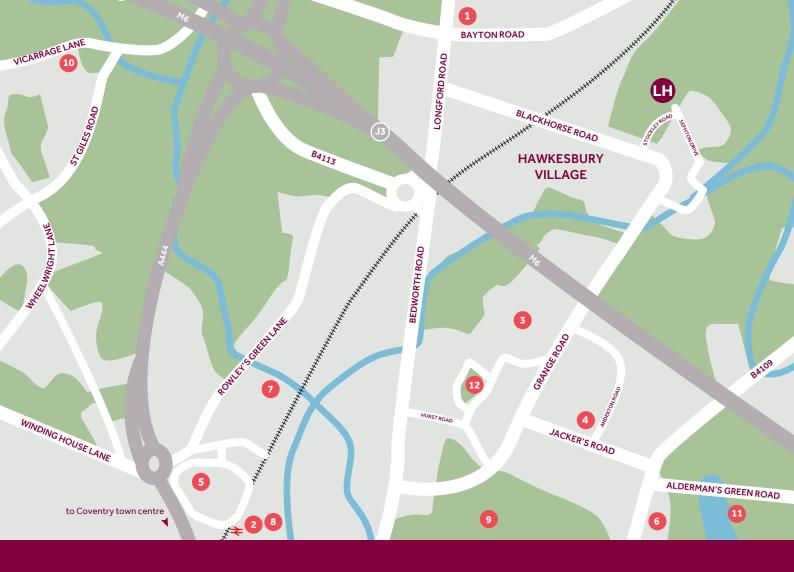
- The Eveleigh
- The Mountford
- The Becket
- The Elmslie

#### 2 bedroom home

- The Hardwick
- The Harcourt
- The Cartwright

#### Pre-sold homes

- 1 bedroom homes
- 2 bedroom homes
- 3 bedroom homes
- 4 bedroom homes
- ss substation
- v visitor space



## Around the local neighbourhood

- RedKangaroo Trampoline Park
  CV7 9GE
  - on

9 Longford Park CV6 6DW

- 2 Coventry Arena Train Station CV6 6GE
- Alderman's Green
  Community Primary School
  CV2 1PP

Coventry Building

**Society Arena** CV6 6GE

> The Parish Church of Saint Giles Exhall CV7 9GZ

- Foxford School & Community Arts College CV6 6BB
- 7 Dhillon Brewery CV6 6AT

Wyken Slough
CV2 1QL

- 4 Grangehurst Primary School CV6 6JN
- 8 Arena Shopping Park CV6 6LN
- Play Park CV6 6PN







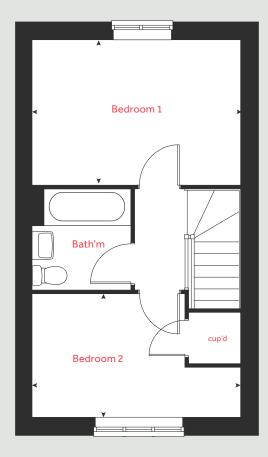
## The Harcourt

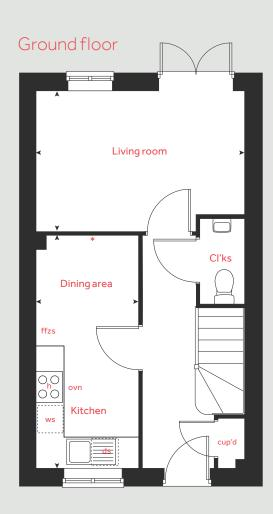
2 bedroom home

**Brindley Edge** 

Stockley Road, Hawkesbury Village, Longford, CV6 6QY | 01234 958310







# The Harcourt

2 bedroom home Homes **75**, **76**, **77** & **78** 

#### Ground floor

Kitchen / dining area

4.02m x 1.59m 13' 1" x 5' 3"

Living room

4.08m x 2.75m 13′ 5″ x 9′ 1″

#### First floor

Bedroom 1

4.08m x 2.84m 13′ 5″ x 9′ 4″

Bedroom 2

4.08m x 2.41m 13′ 5″ x 7′ 11″

h	hob	ffzs	fridge freezer space
ovn	oven	cup'd	cupboard
ws	washing machine space	< ≻	measuring points
ds	dishwasher space		

This wall can be removed to create an open plan Kitchen / dining / living area. Please see sales consultant for further details.

Please note, floorplans and dimensions are taken from architectural drawings and are for guidance only. Dimensions stated are within a tolerance of plus or minus 50mm. Overall dimensions are usually stated and there may be projections into these. With our continual improvement policy we constantly review our designs and specification to ensure we deliver the best products to our customers. Computer generated images not to scale. Finishes and materials may vary and landscaping is illustrative only. Kitchen layouts are indicative only and may change. To confirm specific details on our homes please see our sales consultant.

Produced by Vistry Group Design Studio.





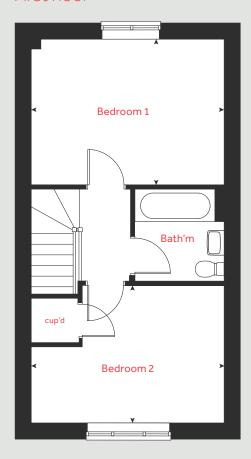
## The Hardwick

2 bedroom home

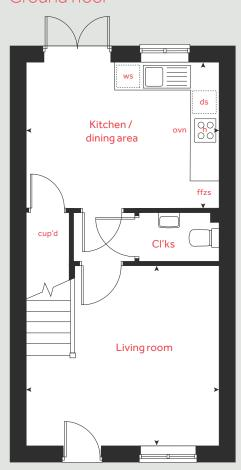
### **Brindley Edge**

Stockley Road, Hawkesbury Village, Longford, CV6 6QY | 01234 958310





#### Ground floor



## The Hardwick

2 bedroom home

Homes **73**, **74**, **79**, **80**, **134 135**, **144**, **145**, **177**, **178**, **192 193**, **197**, **198** & **199** 

#### Ground floor

Kitchen / dining area

4.11m x 3.14m 13' 4" x 10' 3"

Living room

4.08m x 3.21m 13' 4" x 10' 5"

#### First floor

Bedroom 1

4.11m x 3.14m 13′ 4″ x 10′ 3″

Bedroom 2

4.11m x 2.68m 13' 4" x 8' 7"

h hob ffzs fridge freezer space
ovn oven cup'd cupboard
ws washing machine space 

d hob ffzs fridge freezer space
cupboard
reasuring points
ds dishwasher space

Please note, floorplans and dimensions are taken from architectural drawings and are for guidance only. Dimensions stated are within a tolerance of plus or minus 50mm. Overall dimensions are usually stated and there may be projections into these. With our continual improvement policy we constantly review our designs and specification to ensure we deliver the best products to our customers. Computer generated images not to scale. Finishes and materials may vary and landscaping is illustrative only. Kitchen layouts are indicative only and may change. To confirm specific details on our homes please see our sales consultant.

 ${\bf Produced\ by\ Vistry\ Group\ Design\ Studio}.$ 





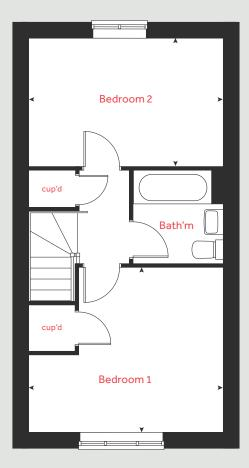
## The Cartwright

2 bedroom home

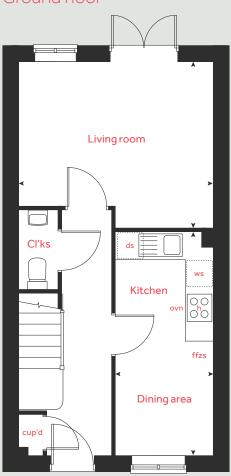
**Brindley Edge** 

Stockley Road, Hawkesbury Village, Longford, CV6 6QY | 01234 958310





#### Ground floor



# The Cartwright

2 bedroom home

Homes 214-216, 221, 222, 235, 236 & 282

#### Ground floor

Kitchen / dining area

4.82m x 2.13m 15′ 10″ x 7′ 0″

Living room

4.20m x 3.60m 13' 9" x 11' 10"

#### First floor

Bedroom 1

4.20m x 3.58m 13′ 9″ x 11′ 9″

Bedroom 2

4.20m x 2.79m 13' 9" x 9' 2"

h	hob	cup'd	cupboard
ovn	oven	WS	washing machine space
ffzs	fridge freezer space	< ≻	measuring points
ds	dishwasher space		

Please note, floorplans and dimensions are taken from architectural drawings and are for guidance only. Dimensions stated are within a tolerance of plus or minus 50mm. Overall dimensions are usually stated and there may be projections into these. With our continual improvement policy we constantly review our designs and specification to ensure we deliver the best products to our customers. Computer generated images not to scale. Finishes and materials may vary and landscaping is illustrative only. Kitchen layouts are indicative only and may change. To confirm specific details on our homes please see our sales consultant.

 ${\bf Produced\ by\ Vistry\ Group\ Design\ Studio}.$ 





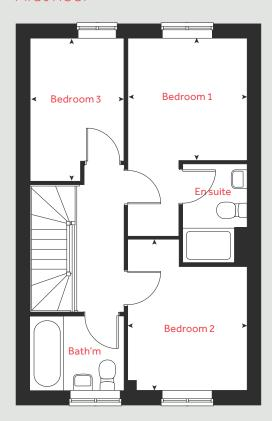
## The Eveleigh

3 bedroom home

**Brindley Edge** 

Stockley Road, Hawkesbury Village, Longford, CV6 6QY | 01234 958310





#### Ground floor



## The Eveleigh

3 bedroom home

Homes 25, 26, 83-85, 97, 98, 100, 121-123, 130-132, 142, 143, 146, 147, 151, 152, 173-176, 190, 191, 194, 195 & 200-203

#### Ground floor

#### Kitchen / dining area

4.78m x 2.80m 15' 8" x 9' 2"

Living / study room

4.98m x 3.19m 16' 4" x 10' 5"

#### First floor

#### Bedroom 1

2.77m x 2.71m 9' 1" x 8' 10"

Bedroom 2

3.51m x 2.77m 11' 5" x 9' 1"

Bedroom 3

3.19m x 2.12m 10′ 5″ x 6′ 11″

 h
 hob
 ws
 washing machine space

 ovn
 oven
 cup'd
 cupboard

 ffzs
 fridge freezer space
 ✓ ➤
 measuring points

 ds
 dishwasher space

Please note, floorplans and dimensions are taken from architectural drawings and are for guidance only. Dimensions stated are within a tolerance of plus or minus 50mm. Overall dimensions are usually stated and there may be projections into these. With our continual improvement policy we constantly review our designs and specification to ensure we deliver the best products to our customers. Computer generated images not to scale. Finishes and materials may vary and landscaping is illustrative only. Kitchen layouts are indicative only and may change. To confirm specific details on our homes please see our sales consultant.

 ${\bf Produced\ by\ Vistry\ Group\ Design\ Studio}.$ 





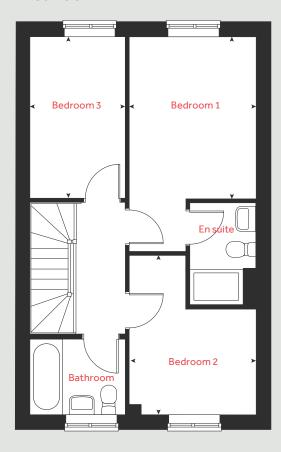
## The Elmslie

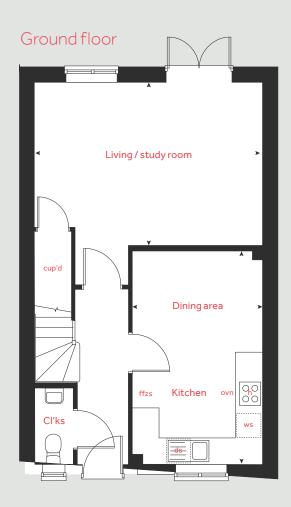
3 bedroom home

**Brindley Edge** 

Stockley Road, Hawkesbury Village, Longford, CV6 6QY | 01234 958310







## The Elmslie

3 bedroom home

Homes 213, 223, 226, 228, 233, 280, 283 & 286

#### Ground floor

Kitchen / dining area

4.78m x 2.91m 15′8″ x 9′6″

Living / study room

5.09m x 3.63m 16' 8" x 11' 10"

#### First floor

Bedroom 1

3.67m x 2.87m 12' 1" x 9' 5"

Bedroom 2

3.63m x 2.87m 11' 9" x 9' 5"

Bedroom 3

3.66m x 2.15m 12' 0" x 7' 1"

 h
 hob
 ws
 washing machine space

 ovn
 oven
 cup'd
 cupboard

 ffzs
 fridge freezer space
 ✓ ➤
 measuring points

 ds
 dishwasher space

Please note, floorplans and dimensions are taken from architectural drawings and are for guidance only. Dimensions stated are within a tolerance of plus or minus 50mm. Overall dimensions are usually stated and there may be projections into these. With our continual improvement policy we constantly review our designs and specification to ensure we deliver the best products to our customers. Computer generated images not to scale. Finishes and materials may vary and landscaping is illustrative only. Kitchen layouts are indicative only and may change. To confirm specific details on our homes please see our sales consultant.

 ${\bf Produced\ by\ Vistry\ Group\ Design\ Studio}.$ 





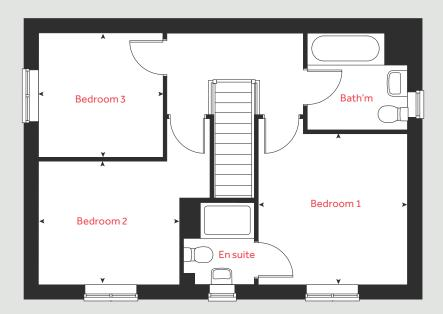
## The Mountford

3 bedroom home

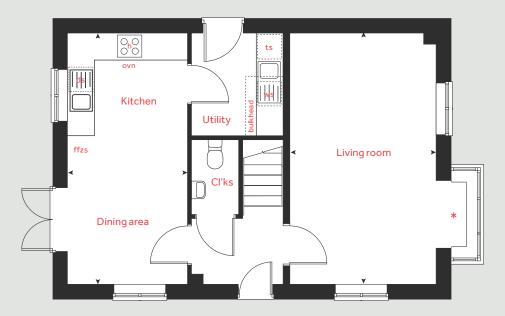
**Brindley Edge** 

Stockley Road, Hawkesbury Village, Longford, CV6 6QY | 01234 958310

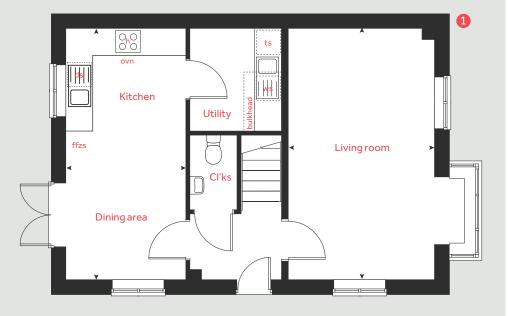




#### Ground floor



#### Ground floor



## The Mountford

#### 3 bedroom home

Homes 22, 27, 32, 81, 82, 90, 99, 120, 133, 148, 172, 179, 189 & 204

#### Ground floor

#### Kitchen / dining area

5.64m x 2.69m 18' 5" x 8' 8"

Living room

5.64m x 3.11m 18′ 5″ x 10′ 2″

#### First floor

#### Bedroom 1

3.32m x 3.12m 10' 8" x 10' 2"

Bedroom 2

3.15m x 2.74m 10′ 3″ x 8′ 9″

Bedroom 3

2.83m x 2.70m 9' 3" x 8' 9"

h hob ds dishwasher space ovn oven ffzs fridge freezer space ws washing machine space cup'd cupboard ts tumble dryer space 

h bob ds dishwasher space 

fridge freezer space 

cup'd cupboard 

tumble dryer space 

measuring points

- Alternative layout applies to plots 27, 82, 99 and 120 only. Please see sales copy litant for further details.
- Window or bay dependent on plot only. Please see sales consultant for further details.

Please note, floorplans and dimensions are taken from architectural drawings and are for guidance only. Dimensions stated are within a tolerance of plus or minus 50mm. Overall dimensions are usually stated and there may be projections into these. With our continual improvement policy we constantly review our designs and specification to ensure we deliver the best products to our customers. Computer generated images not to scale. Finishes and materials may vary and landscaping is illustrative only. Kitchen layouts are indicative only and may change. To confirm specific details on our homes please see our sales consultant.

 ${\bf Produced\ by\ Vistry\ Group\ Design\ Studio}.$ 

When you have finished with this leaflet please recycle it.  $\label{eq:mz537} MZ537\,GD62287\,/\,01.22$ 





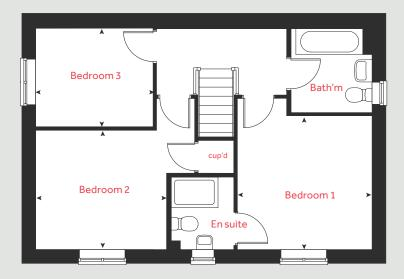
## The Becket

3 bedroom home

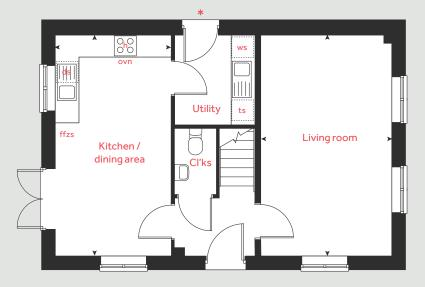
**Brindley Edge** 

Stockley Road, Hawkesbury Village, Longford, CV6 6QY | 01234 958310





#### Ground floor



## The Becket

#### 3 bedroom home

Homes 212, 220, 224, 225, 227, 234, 279, 281, 284 & 285

#### Ground floor

#### Kitchen / dining area

5.59m x 2.90m 18' 4" x 9' 6"

Living room

5.59m x 3.33m 18' 4" x 10' 11"

#### First floor

#### Bedroom 1

3.40m x 3.33m 11' 2" x 10' 11"

Bedroom 2

3.34m x 3.01m 10′ 12″ x 9′ 10″

Bedroom 3

2.96m x 2.47m 9' 8" x 8' 1"

h hob ws washing machine space ovn oven ts tumble dryer space ffzs fridge freezer space cup'd cupboard ds dishwasher space 

w washing machine space tumble dryer space tumble dryer space cup'd cupboard cupboard cupboard with the cupboard cupboar

 Utility door applies to plot 220 only. Please see sales consultant for further details.

Please note, floorplans and dimensions are taken from architectural drawings and are for guidance only. Dimensions stated are within a tolerance of plus or minus 50mm. Overall dimensions are usually stated and there may be projections into these. With our continual improvement policy we constantly review our designs and specification to ensure we deliver the best products to our customers. Computer generated images not to scale. Finishes and materials may vary and landscaping is illustrative only. Kitchen layouts are indicative only and may change. To confirm specific details on our homes please see our sales consultant.

 ${\bf Produced\ by\ Vistry\ Group\ Design\ Studio}.$ 

When you have finished with this leaflet please recycle it.  $\label{eq:mz537} MZ537\,GD62287\,/\,01.22$ 





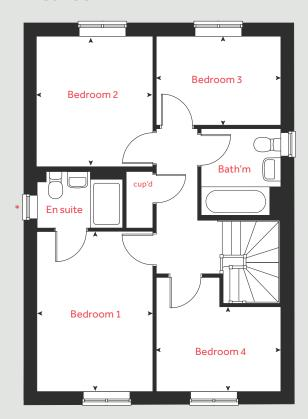
## The Mylne Plus

4 bedroom home

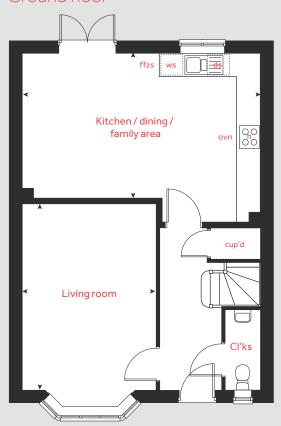
### **Brindley Edge**

Stockley Road, Hawkesbury Village, Longford, CV6 6QY | 01234 958310





#### Ground floor



## The Mylne Plus

4 bedroom home

Homes 23, 24, 31, 33-35, 88, 89, 94, 95, 101-105, 117, 118, 126, 127 & 229-232

#### Ground floor

Kitchen / dining / family area

6.04m x 3.77m 19' 9" x 12' 3"

Living room

4.85m x 3.39m 15' 9" x 11' 1"

#### First floor

Bedroom 1

3.93m x 2.85m 12' 11" x 9' 3"

Bedroom 2

3.20m x 2.85m 10′ 6″ x 9′ 3″

Bedroom 3

3.10m x 2.22m 10' 2" x 7' 3"

Bedroom 4

3.10m x 2.08m 10′ 2″ x 6′ 8″

 h
 hob
 ws
 washing machine space

 ovn
 oven
 cup'd
 cupboard

 ffzr
 fridge freezer
 ✓ ➤
 measuring points

 ds
 dishwasher space

\* Window applies to selected plots only. Please see sales consultant for further details.

Please note, floorplans and dimensions are taken from architectural drawings and are for guidance only. Dimensions stated are within a tolerance of plus or minus 50mm. Overall dimensions are usually stated and there may be projections into these. With our continual improvement policy we constantly review our designs and specification to ensure we deliver the best products to our customers. Computer generated images not to scale. Finishes and materials may vary and landscaping is illustrative only. Kitchen layouts are indicative only and may change. To confirm specific details on our homes please see our sales consultant.

 ${\bf Produced\ by\ Vistry\ Group\ Design\ Studio}.$ 





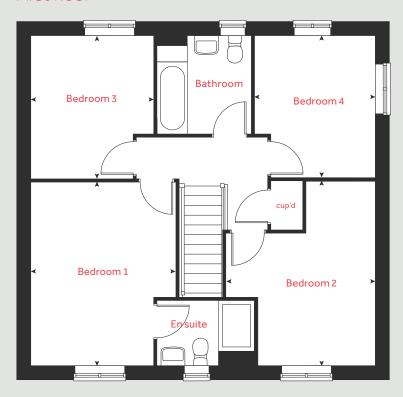
## The Pembroke

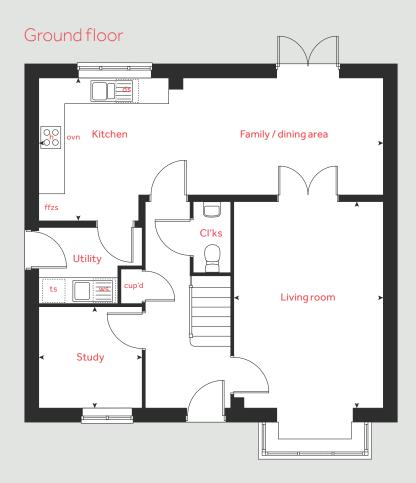
4 bedroom home

### **Brindley Edge**

Stockley Road, Hawkesbury Village, Longford, CV6 6QY | 01234 958310







### The Pembroke

4 bedroom home

Homes 36, 91, 96, 106, 116 141, 153, 180, 188 & 196

#### Ground floor

#### Kitchen / family / dining area

8.07m x 3.36m 26' 6" x 11' 0"

Living room

4.83m x 3.48m 15' 8" x 11' 5"

Study

2.40m x 2.35m 7' 10" x 7' 8"

#### First floor

#### Bedroom 1

4.29m x 3.38m 14′ 1″ x 11′ 1″

Bedroom 2

4.29m x 3.54m 14′ 1″ x 11′ 6″

Bedroom 3

3.34m x 2.86m 10′ 11″ x 9′ 4″

Bedroom 4

3.30m x 2.81m 10' 8" x 9' 2"

 h
 hob
 ffzs
 fridge freezer space

 ovn
 oven
 ts
 tumble dryer space

 ws
 washing machine space
 cup'd
 cupboard

 ds
 dishwasher space
 ✓ ➤
 measuring points

Window omitted on plot 196 only. Please see sales consultant for further details.

Please note, floorplans and dimensions are taken from architectural drawings and are for guidance only. Dimensions stated are within a tolerance of plus or minus 50mm. Overall dimensions are usually stated and there may be projections into these. With our continual improvement policy we constantly review our designs and specification to ensure we deliver the best products to our customers. Computer generated images not to scale. Finishes and materials may vary and landscaping is illustrative only. Kitchen layouts are indicative only and may change. To confirm specific details on our homes please see our sales consultant.

 ${\bf Produced\ by\ Vistry\ Group\ Design\ Studio}.$ 





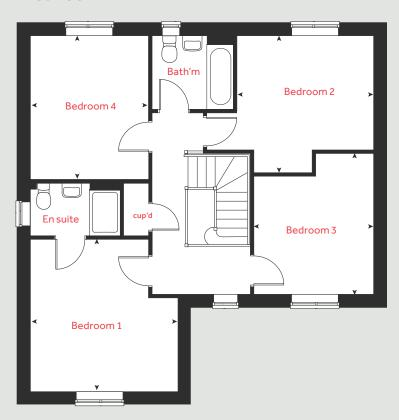
## The Grainger

4 bedroom home

**Brindley Edge** 

Stockley Road, Hawkesbury Village, Longford, CV6 6QY | 01234 958310





#### Ground floor



## The Grainger

4 bedroom home

Homes 86, 87, 92, 93, 119, 124, 125, 128 & 129

#### Ground floor

Kitchen / dining room

5.88m x 3.62m 19' 3" x 11' 10"

Living room

4.39m x 3.90m 14' 4" x 12' 9"

Garage

6.87m x 3.10m 22′ 5″ x 10′ 1″

First floor

Bedroom 1

4.01m x 3.90m 13' 2" x 12' 9"

Bedroom 2

3.70m x 3.58m 12′ 1″ x 11′ 9″

Bedroom 3

3.77m x 3.17m 12′ 3″ x 10′ 5″

Bedroom 4

3.81m x 3.11m 12' 6" x 10' 2"

h hob ffzs fridge freezer space
ovn oven cup'd cupboard
ws washing machine space 
dishwasher space

Please note, floorplans and dimensions are taken from architectural drawings and are for guidance only. Dimensions stated are within a tolerance of plus or minus 50mm. Overall dimensions are usually stated and there may be projections into these. With our continual improvement policy we constantly review our designs and specification to ensure we deliver the best products to our customers. Computer generated images not to scale. Finishes and materials may vary and landscaping is illustrative only. Kitchen layouts are indicative only and may change. To confirm specific details on our homes please see our sales consultant.

 ${\bf Produced\ by\ Vistry\ Group\ Design\ Studio}.$ 





## Specification

We give you so much more

### **Brindley Edge**

Stockley Road, Hawkesbury Village, Longford, CV6 6QY | 01234 958310



# Brindley Edge Coventry

#### We give you so much more

Each home will be independently surveyed during construction by NHBC, who will issue their 10 year warranty certificate on completion of the home.

Mitala an	2 bedroom	The Harcourt	The Hardwick	The Cartwright	3 bedroom	The Eveleigh	The Mountford	The Elmslie	The Becket	The Mlyne Plus	4 bedroom	The Grainger	0 0 0 0 H
Kitchen					1								
Symphony Koncept range kitchen		•	•	•		•	•	•	•	•		•	'
Stainless steel sink and drainer (single bowl) with chrome mixer tap		•	•	•		•	•	•	•	•			•
Stainless steel sink and drainer (single bowl) with chrome mixer tap in utility							•		•				•
Hob (60cm) with built-in single under oven, with stainless steel splashback			•	•		•	•	•	•			•	
Bathrooms and en suite(s)													
Ideal Standard contemporary white sanitary ware suite		•	•	•		•	•	•	•	•		•	•
Shower tray with glass enclosure in en suite						•	•	•	•	•		•	•
Handheld hair wash attachment in bathroom						•	•	•	•	•		•	
Shower over the bath with glass panel screen		•	•	•									
Porcelanosa tiling around bath (up to 450mm) with splash back above sink (applicable to bathroom only)						•	•	•	•	•		•	
Full height Porcelanosa tiling around bath with splash back above sink			•	•									
Full height Porcelanosa tiling to shower cubicle walls and													ı

<sup>■</sup> Fitted as standard - included in the property

splash back above sink (applicable to en suite only)







Doors and Windows	2 bedroom	The Harcourt	The Hardwick	The Cartwright	3 bedroom	The Eveleigh	The Mountford	The Elmslie	The Becket	The Mlyne Plus	4 bedroom	The Grainger	The Pembroke
Front door with multi-point security locking system													
and security chain		•	•	•		•	•	•	•	•		•	•
PVCu double glazing to windows		•	•	•		•	•	•	•	•		•	•
Double glazed PVCu French doors		•	•	•		•	•	•	•	•		•	•
General													
White painted walls and smooth white ceilings		•	•	•		•	•	•	•	•		•	•
Gas central heating with wall mounted combi-boiler, programme selector			•	•		•	•	•	•	•		•	•
Aerial point to lounge		•	•	•		•	•	•	•	•		•	-
Thermostatic valves to all radiators (with the exception of rooms with separate thermostat control)		•	•	•		•	•	•	•	•		•	•
Front porch light and wiring only to the rear door		•	•	•		•	•	•	•	•		•	•
Mains wired smoke detectors with battery back-up		•	•	•		•	•	•	•	•		•	•
Battery powered Carbon Monoxide detector (wall mounted) to be provided			•				•	•	•	•		•	•
BT Openreach fibre optic connection		•	•	•		•	•	•	•	•		•	•
Power and lighting to 'on plot' garage (where applicable)							•	•	•	•		•	•
Enclosed fenced rear garden, and garden gate (where applicable)		•	•	•		•	•	•	•	•		•	•
NHBC Buildmark cover		•	•	•		•	•	•	•	•		•	•
First two years' customer service support from Linden Homes		•	•	•		•	•	•	•	•		•	•
EV charging point													

<sup>\*</sup> Subject to stage of construction

The specification shown in this leaflet is correct at the time of going to press. Linden Homes is continually reviewing and updating the specification on all housetypes and therefore reserves the right to change specification details. Photographs depict a typical Linden Homes interior and may include optional upgrades. For full details regarding current specification and finishes, for the plots you are interested in please refer to our sales consultant.

When you have finished with this leaflet please recycle it

