Oak Farm Meadow

Stowupland







Oak Farm Meadow Stowupland

A stunning collection of 2, 3, 4 and 5 bedroom homes.

Oak Farm Meadow is an exciting new development, conveniently situated off the B1115, at the southern end of Thorney Green Road, in the mid Suffolk village of Stowupland. Within walking distance of a range of village amenities, these include the parish church, village hall, shops and two pubs. Perfect for families, a primary school, secondary school and sports centre are all within easy reach of Oak Farm Meadow, while Stowmarket is less than a mile away, offering all the charm of a traditional market town and further opportunities for shopping, entertainment and leisure.

With its surrounding countryside of open farmland, charming villages, fine heritage sites and rural visitor attractions, you'll be spoilt for choice for great family days out. With excellent travel links, Oak Farm Meadow is little over a mile from the A14, allowing stressfree travel by road to Bury St Edmunds, Newmarket and Cambridge, while Suffolk's county town of Ipswich is only 12 miles away, also via the A14. By train, Stowmarket station is less than a mile away and provides regular direct rail services to Ipswich (12 mins), Norwich (32 mins) and London Liverpool Street (84 mins).

Oak Farm Meadow

Stowupland IP14 4AB | 01449 424 672





Around the local neighbourhood

- Museum of East Anglian Life
- 2 Market Place
- 3 Stowmarket Library
- The Co-operative Food & Petrol

- 5 Stowupland Fish & Chip Shop
- 6 M & M Butchers
- 7 The Retreat (Public House)
- 8 Stowupland High School & Sports Centre

- 9 The Crown (Public House)
- Stowupland Village Hall
- 11 Holy Trinity Church
- Freeman Community
 Primary School

Distances shown are by road (Source: Google). Fastest journey times are shown (Source: National Rail Enquiries). July 2024.





Specification



Stowupland IP14 4AB | **01449 424 672**



Oak Farm Meadow

Stowupland

Use this guide to see what features are included in your new home. Your Sales Consultant will be happy to discuss the **Enhance** range of extras available.

V:hahaa	2 bedroom	The Hardwick	3 bedroom	The Eveleigh	The Mountford	4 bedroom	The Mylne	The Leverton	The Grainger	The Pembrokee	The Knightley	The Cottingham	5 bedroom	The Nash
Kitchen													1	
Symphony Koncept range kitchen with laminate worktop		_		•	•		•	•	•	•	•	•		-
Stainless steel sink and drainer (single bowl) with chrome mixer tap		•		•	•		•	•	•	•	•	•		•
Stainless steel sink and drainer (single bowl) with chrome mixer tap in utility					•			•		•	•	•		•
Indesit gas hob (60cm) with Indesit built-in single under oven, with stainless steel splashback and integrated silver hood		•		•	•									
Indesit gas hob (60cm) with Indesit built-in single under oven, with stainless steel splashback and 60cm stainless steel chimney hood							•	•	•	-	•	•		•
White pendant light holder		•		•	•		•	•	•	•	•	•		•
Fridge / freezer space				•	•		•	•	•	•	•	•		-
Space for integrated dishwasher with plumbing and electrics		•		•	•		•	•	•	•	•			-
Space for washing machine with plumbing and electrics in kitchen		•		•			•		•					
Space for washing machine with plumbing and electrics in utility					•			•		•	•	•		-
Bathrooms and ensuite(s)													1	
Ideal Standard contemporary white Tempo sanitaryware		•		•	•		•	•	•	•	•	•		•
Ideal Standard close coupled WC to cloakroom				•	•		•	•	•	•	•	•		-
Ideal Standard low profile shower tray with glass enclosure in ensuite				•	•		•	•	•		•	•		-
Handheld hair wash attachment in bathroom				•	•		•	•	•	•	•	•		-
Choice of standard Porcelanosa wall Tling (splashback, 450mm height over bath, and full-height to shower cubicle)		•		•	•		•	•	•	•	•	•		•
White batten light holder		•		•	•		•	•	•	•	•	•		-
Bedrooms													1	
Dressing area/walk-in wardrobe to bedroom 1											•			
						I							1	

Fitted as standard - included in the property

^{*} Subject to stage of construction





2 bedroom The Hardwick

-

3 bedroomThe Eveleigh
The Mountford

4 bedroom
The Mylne

The Leverton

The Grainger The Pembrokee The Knightley

The Cottingham

5 bedroom The Nash

Doors and Windows

PVCu double glazing to windows

Double glazed PVCu French doors

•	Paving outside French/bifold door and path to garage personnel door (where applicable)
	General
-	White painted walls and smooth white ceilings
-	TV point to lounge and family room (where applicable)
-	Master telephone socket to lounge and study (where applicable)
-	Ideal combi-boiler with Honeywell heating control and room thermostat(s)
	Ideal system boiler and separate hot water cylinder, with Honeywell heating control and room thermostat(s)
•	Thermostatic valves to all radiators (with the exception of rooms with separate thermostat control)
-	Contemporary lantern to front door and wiring only to the rear door
-	Mains wired smoke detectors with battery back-up
•	Battery powered Carbon Monoxide detector (wall mounted) to be provided for each floor
-	Power and lighting to garage (where in curtilage of the plot)
-	Enclosed fenced rear garden, and garden gate (where applicable)
-	NHBC Buildmark cover
-	First two years' customer service support from Linden Homes

Front door with multi-point security locking system and security chain

Internal ladder door style pre-primed with Brass Satin finish handles

•	•	•	•	•	-
•	•	•	•	•	•
•	•	•	•	•	-
•	•	•	•	•	-
					-

•	•	•	•	•
•	•	•	•	•
•	•	•	•	•
•	-	•	•	•
•	•	•	•	•
•	•	•	•	•
•	•	•	•	•
•	•	•	•	•
•	•	•	•	•
	•			
			•	
•	•	•	•	•

•	
•	
•	
•	
•	
•	
•	
•	
•	
•	
•	

In the specification shown is correct at the time of production. Linden Homes is continually reviewing and updating the specification on all house types and therefore reserves the right to change specification details. Photographs depict typical Linden Homes interiors and may include optional upgrades. For full details regarding the current specification and finishes, please speak to our sales consultant

When you have finished with this leaflet please recycle it









ting Residential evelopment



Development layout

5 bedroom home

The Nash

4 bedroom home

- The Knightley
- The Mylne
- The Grainger
- The Leverton
- The Pembroke
- The Cottingham

3 bedroom home

- The Mountford
- The Eveleigh

2 bedroom home

The Hardwick

Pre-sold homes

- 1 bedroom home
- 2 bedroom home
- 3 bedroom home

BCP Bin Collection Point LAP Local Area of Play
V Visitor Parking Space Shed
Bin Store Removeable Bollards
Garage Entrance

The site plan which can be found on this page, has been produced for home identification purposes only and is not to scale. The development layout, landscaping and tenure of all dwellings may be subject to change throughout the course of the development. Finishes and materials may vary from those shown on the plan. Please check the details of your chosen plot and house type with the sales consultant. Development layout plan correct at time of production.



Development layout

5 bedroom home

The Nash

4 bedroom home

- The Knightley
- The Mylne
- The Grainger
- The Leverton
- The Pembroke
- The Cottingham

3 bedroom home

- The Mountford
- The Eveleigh

2 bedroom home

The Hardwick

Pre-sold homes

- 1 bedroom home
- 2 bedroom home
- 3 bedroom home

BCP Bin Collection Point LAP Local Area of Play

V Visitor Parking Space Shed

Bin Store O Removeable Bollards

▶ Garage Entrance

The site plan which can be found on this page, has been produced for home identification purposes only and is not to scale. The development layout, landscaping and tenure of all dwellings may be subject to change throughout the course of the development. Finishes and materials may vary from those shown on the plan. Please check the details of your chosen plot and house type with the sales consultant. Development layout plan correct at time of production.



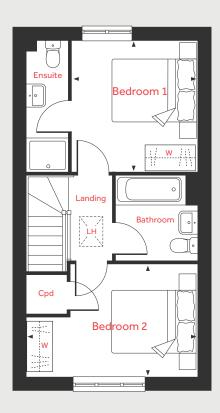
The Hardwick 2 bedroom home

Homes 3, 4, 24, 25, 51, 52, 135 & 136

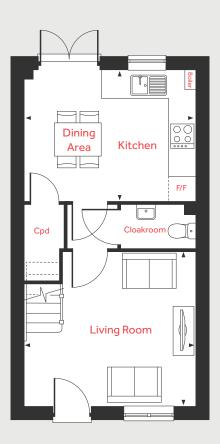
Oak Farm Meadow

Stowupland IP14 4AB | **01449 424 672**





Ground Floor



The Hardwick

2 bedroom home

Homes 3, 4, 24, 25, 51, 52, 135 & 136

Ground Floor

Living Room

4.08m x 3.70m 13'5" x 12'2"

Kitchen/Dining Area

4.08m x 3.15m 13'5" x 10'4"

First Floor

Bedroom 1

3.16m x 3.01m 10'5" x 9'11"

Bedroom 2

4.08m x 2.70m 13'5" x 8'10"

Please note, floorplans and dimensions are taken from architectural drawings and are for guidance only. Dimensions stated are within a tolerance of plus or minus Somm. Overall dimensions are usually stated and there may be projections into these. With our continual improvement policy we constantly review our designs and specification to ensure we deliver the best product to our customers. Computer generated images not to scale. Finishes and materials may vary and landscaping is illustrative only. Kitchen layouts are indicative only and may change. To confirm specific details on our homes please askyour Sales Executive. December 2020.





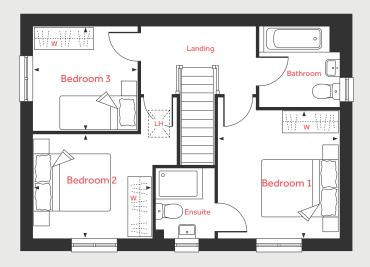
The Mountford 3 bedroom home

Homes 7, 14, 21, 29, 33, 49, 54, 58, 64, 75, 100, 107 & 124

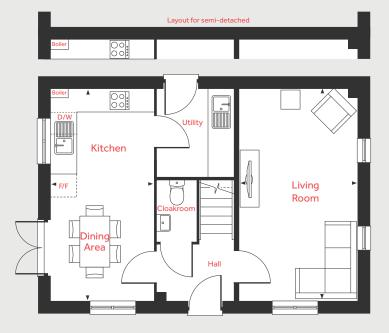
Oak Farm Meadow

Stowupland IP14 4AB | **01449 424 672**





Ground Floor



The Mountford

3 bedroom home

Homes 7, 14, 21, 29, 33, 49, 54, 58, 64, 75, 100, 107 & 124

Ground Floor

Living Room

5.59m x 3.11m 18'4" x 10'3"

Kitchen/Dining Area

5.59m x 2.70m 18'4" x 8'10"

First Floor

Bedroom 1

3.36m x 3.19m 11'1" x 10'6"

Bedroom 2

3.15m x 2.75m 10'4" x 9'0"

Bedroom 3

2.76m x 2.76m 9'1" x 9'1"

 LH
 Loft hatch
 D/W
 Space for dish washer

 Cpd
 Cupboard
 W
 Space for wardrobe

 F/F
 Space for fridge freezer
 ◄ ►
 Measuring points

Please note, floorplans and dimensions are taken from architectural drawings and are for guidance only. Dimensions stated are within a tolerance of plus or minus Somm. Overall dimensions are usually stated and there may be projections into these. With our continual improvement policy we constantly review our designs and specification to ensure we deliver the best product to our customers. Computer generated images not to scale. Finishes and materials may vary and landscaping is illustrative only. Kitchen layouts are indicative only and may change. To confirm specific details on our homes please askyour Sales Executive. December 2020.





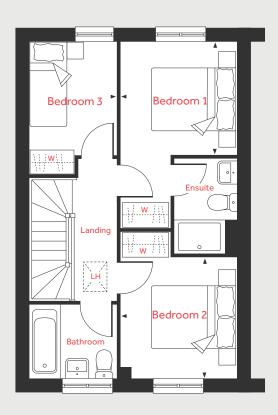
The Eveleigh 3 bedroom home

Homes 13, 20, 28, 30, 31, 32, 50, 55, 99, 109, 110, 111, 120, 121, 122, 137, 138, 140 & 141

Oak Farm Meadow

Stowupland IP14 4AB | **01449 424 672**





Ground Floor



The Eveleigh

3 bedroom home

Homes 13, 20, 28, 30, 31, 32, 50, 55, 99, 109, 110, 111, 120, 121, 122, 137, 138, 140 & 141

Ground Floor

Living Room

4.98m x 3.20m 16'4" x 10'6"

Kitchen/Dining Area

4.78m x 2.80m 15'8" x 9'2"

First Floor

Bedroom 1

2.78m x 2.72m 9'2" x 8'11"

Bedroom 2

2.90m x 2.78m 9'6" x 9'2"

Bedroom 3

3.20m x 2.12m 10'6" x 7'0"

 LH
 Loft hatch
 W
 Space for wardrobe

 Cpd
 Cupboard
 ◄ ►
 Measuring points

 F/F
 Space for fridge freezer

Please note, floorplans and dimensions are taken from architectural drawings and are for guidance only. Dimensions stated are within a tolerance of plus or minus 50mm. Overall dimensions are usually stated and there may be projections into these. With our continual improvement policy we constantly review our designs and specification to ensure we deliver the best product to our customers. Computer generated images not to scale. Finishes and materials may vary and landscaping is illustrative only. Kitchen layouts are indicative only and may change. To confirms pecific details on our homes please askyour Sales Executive.





The Knightley 4 bedroom home

Homes 1, 5, 26, 61, 69, 72, 84, 113, 118, 129, 134 & 139

Oak Farm Meadow

Stowupland IP14 4AB | **01449 424 672**







The Knightley

4 bedroom home

Homes 1, 5, 26, 61, 69, 72, 84, 113, 118, 129, 134 & 139

Ground Floor

Living Room	
5.36m x 3.22m	17'7" x 10'7"
Kitchen	
3.20m x 2.80m	10'6" x 9'2"
Dining Area	
3.86m x 2.45m	12'8" x 8'1"
Family Room	
3.94m x 3.23m	12'11" x 10'7

First Floor

Bedroom 1	
3.20m x 3.00m	10'6" x 9'10"
Bedroom 2	
3.23m x 3.13m	10'7" x 10'3"
Bedroom 3	
3.64m x 2.87m	11'11"×9'5"
Bedroom 4	
3.64m x 2.31m	$11'11'' \times 7'7''$

Space for wardrobe	W	Loft hatch	LH
Measuring points	◄ ►	Cupboard	Cpd
		Integrated fridge freezer	F/F

Please note, floorplans and dimensions are taken from architectural drawings and are for guidance only. Dimensions stated are within a tolerance of plus or minus Somm. Overall dimensions are usually stated and there may be projections into these. With our continual improvement policy we constantly review our designs and specification to ensure we deliver the best product to our customers. Computer generated images not to scale. Finishes and materials may vary and landscaping is illustrative only. Kitchen layouts are indicative only and may change. To confirm specific details on our homes please ask your Sales Executive. April 2021.





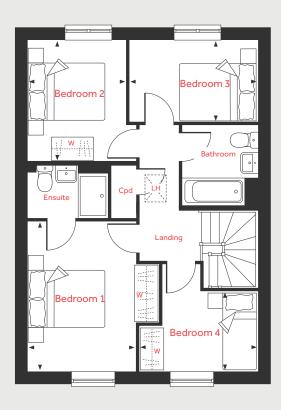
The Mylne 4 bedroom home

Homes 2, 16, 19, 53, 59, 71 & 142

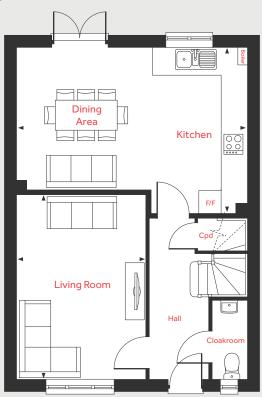
Oak Farm Meadow

Stowupland IP14 4AB | **01449 424 672**





Ground Floor



The Mylne

4 bedroom home

Homes 2, 16, 19, 53, 59, 71 & 142

Ground Floor

Living Room

4.83m x 3.39m 15'10" x 11'2"

Kitchen/Dining Area

6.04m x 4.37m 19'10" x 14'4"

First Floor

Bedroom 1

3.95m x 2.86m 13'0" x 9'5"

Bedroom 2

3.20m x 2.57m 10'6" x 8'5"

Bedroom 3

3.39m x 2.21m 11'2" x 7'3"

Bedroom 4

3.10m x 2.11m 10'2" x 6'11"

 LH
 Loft hatch
 W
 Space for wardrobe

 Cpd
 Cupboard
 ◄ ►
 Measuring points

 F/F
 Integrated fridge freezer

Please note, floorplans and dimensions are taken from architectural drawings and are for guidance only. Dimensions stated are within a tolerance of plus or minus Somm. Overall dimensions are usually stated and there may be projections into these. With our continual improvement policy we constantly review our designs and specification to ensure we deliver the best product to our customers. Computer generated images not to scale. Finishes and materials may vary and landscaping is illustrative only. Kitchen layouts are indicative only and may change. To confirm specific details on our homes please askyour Sales Executive. December 2020.





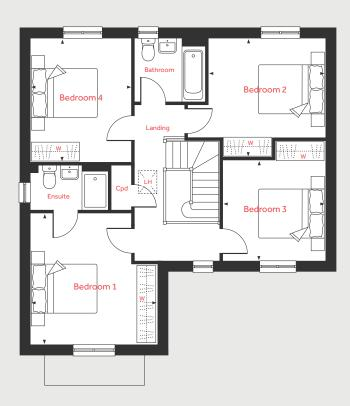
The Grainger 4 bedroom home

Homes 6, 23, 60, 62, 63, 70, 73, 74, 108, 112, 119, 123, 132 & 133

Oak Farm Meadow

Stowupland IP14 4AB | **01449 424 672**





Ground Floor



The Grainger

4 bedroom home

Homes 6, 23, 60, 62, 63, 70, 73, 74, 108, 112, 119, 123, 132 & 133

Ground Floor

Living Room

4.39m x 3.90m 14'5" x 12'10"

Kitchen

3.02m x 2.44m 9'11" x 8'0"

Dining/Family Area

3.62m x 3.36m 11'11" x 11'1"

First Floor

Bedroom 1

4.03m x 3.90m 13'3" x 12'10"

Bedroom 2

3.70m x 3.58m 12'2" x 11'9"

Bedroom 3

3.15m x 3.05m 10'4" x 10'0"

Bedroom 4

3.79m x 3.12m 12'5" x 10'3"

LH Loft hatch W Space for wardrobe
 Cpd Cupboard ▼ Measuring points
 F/F Integrated fridge freezer

Please note, floorplans and dimensions are taken from architectural drawings and are for guidance only. Dimensions stated are within a tolerance of plus or minus Somm. Overall dimensions are usually stated and there may be projections into these. With our continual improvement policy we constantly review our designs and specification to ensure we deliver the best product to our customers. Computer generated images not to scale. Finishes and materials may vary and landscaping is illustrative only. Kitchen layouts are indicative only and may change. To confirm specific details on our homes please ask your Sales Executive. December 2020.





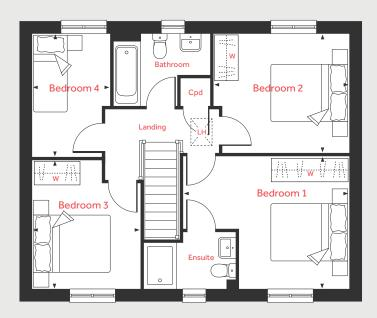
The Leverton 4 bedroom home

Homes 15, 18, 97, 98 & 114

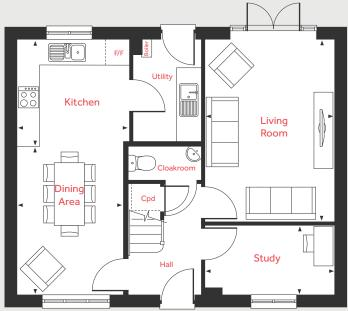
Oak Farm Meadow

Stowupland IP14 4AB | **01449 424 672**





Ground Floor



The Leverton

4 bedroom home

Homes 15, 18, 97, 98 & 114

Ground Floor

Living Room	
4.81m x 3.39m	15'10" × 11'2"
Kitchen	
2.99m x 2.80m	9'10" × 9'2"
Dining Area	
3.91m x 2.80m	12'10"×9'3"
Study	
3.39m x 1.82m	11'2" x 6'0"

First Floor	
Bedroom 1	
4.40m x 3.49m	14'6" × 11'5"
Bedroom 2	
3.59m x 3.15m	11'10" × 10'4"
Bedroom 3	
3.38m x 2.88m	11'1" × 9'6"
Bedroom 4	
3.26m x 2.08m	10'8" x 6'10"

Space for wardrobe	W	Loft hatch	LH
Measuring points	◄ ►	Cupboard	Cpd
		ntegrated fridge freezer	F/F I

Please note, floorplans and dimensions are taken from architectural drawings and are for guidance only, Dimensions stated are within a tolerance of plus or minus 50mm. Overall dimensions are usually stated and there may be projections into these. With our continual improvement policy we constantly review our designs and specification to ensure we deliver the best product to our customers. Computer generated images not to scale. Finishes and materials may vary and landscaping is illustrative only. Kitchen layouts are indicative only and may change. To confirm specific details on our homes please askyour Sales Executive. December 2020.





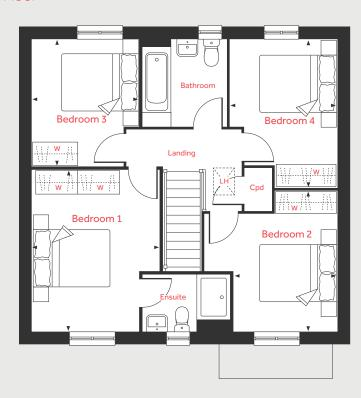
The Pembroke 4 bedroom home

Homes 17, 22, 27, 56, 57, 83, 85, 86, 116, 117 & 130

Oak Farm Meadow

Stowupland IP14 4AB | **01449 424 672**





Ground Floor



The Pembroke

4 bedroom home

Homes 17, 22, 27, 56, 57, 83, 85, 86, 116, 117 & 130

Ground Floor

Living Room

4.83m x 3.50m 15'10" x 11'6"

Kitchen

3.34m x 3.05m 11'0" x 10'0"

Dining/Family Area

5.01m x 2.74m 16'6" x 9'0"

Study

2.41m x 2.37m 7'11" x 7'9"

First Floor

Bedroom 1

4.29m x 2.87m 14'1" x 9'5"

Bedroom 2

3.72m x 2.75m 12'3" x 9'0"

Bedroom 3

3.35m x 2.88m 11'0" x 9'5"

Bedroom 4

3.92m x 2.82m 12'11" x 9'3"

 LH
 Loft hatch
 W
 Space for wardrobe

 Cpd
 Cupboard
 ◄ ►
 Measuring points

 F/F
 Integrated fridge freezer

Please note, floorplans and dimensions are taken from architectural drawings and are for guidance only. Dimensions stated are within a tolerance of plus or minus Somm. Overall dimensions are usually stated and there may be projections into these. With our continual improvement policy we constantly review our designs and specification to ensure we deliver the best product to our customers. Computer generated images not to scale. Finishes and materials may vary and landscaping is illustrative only. Kitchen layouts are indicative only and may change. To confirm specific details on our homes please ask your Sales Executive. December 2020.





The Cottingham 4 bedroom home

Home 82

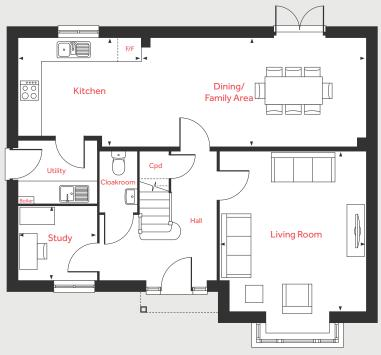
Oak Farm Meadow

Stowupland IP14 4AB | **01449 424 672**





Ground Floor



The Cottingham

4 bedroom home

Home 82

Ground Floor

Living Room

4.60m x 4.20m 15'1" x 13'9"

Kitchen

3.44m x 2.70m 11'4" x 9'1"

Dining/Family Area

6.53m x 3.09m 21'5" x 10'2"

Study

2.24m x 2.11m 7'4" x 6'11"

First Floor

Bedroom 1

3.90m x 3.15m 12'10" x 10'4"

Bedroom 2

3.23m x 3.14m 10'8" x 10'4"

Bedroom 3

3.39m x 3.13m 11'2" x 10'3"

Bedroom 4

3.73m x 2.93m 12'3" x 9'7"

LH Loft hatch F/F Integrated fridge freezer

Cyl Hot water cylinder W Space for wardrobe

Cpd Cupboard ✓ ► Measuring points

Please note, floorplans and dimensions are taken from architectural drawings and are for guidance only. Dimensions stated are within a tolerance of plus or minus Somm. Overall dimensions are usually stated and there may be projections into these. With our continual improvement policy we constantly review our designs and specification to ensure we deliver the best product to our customers. Computer generated images not to scale. Finishes and materials may vary and landscaping is illustrative only. Kitchen layouts are indicative only and may change. To confirm specific details on our homes please ask your Sales Executive. December 2020.





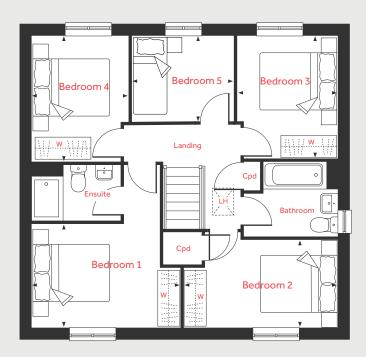
The Nash 5 bedroom home

Homes 115, 131 & 143

Oak Farm Meadow

Stowupland IP14 4AB | **01449 424 672**





Ground Floor



The Nash

5 bedroom home

Homes 115, 131 & 143

Ground Floor

Living Room

4.83m x 3.50m 15'10" x 11'6"

Kitchen

3.34m x 3.05m 11'0" x 10'0"

Dining/Family Area

5.01m x 2.74m 16'6" x 9'0"

Study

2.41m x 2.37m 7'11" x 7'9"

First Floor

Bedroom 1

3.95m x 2.72m 13'0" x 8'11"

Bedroom 2

4.03m x 2.30m 13'3" x 7'7"

Bedroom 3

3.29m x 2.62m 10'10" x 8'7"

Bedroom 4

3.35m x 2.58m 11'0" x 8'6"

Bedroom 5

2.71m x 2.31m 8'11" x 7'7"

 LH
 Loft hatch
 W
 Space for wardrobe

 Cpd
 Cupboard
 ◄ ►
 Measuring points

 F/F
 Integrated fridge freezer

Please note, floorplans and dimensions are taken from architectural drawings and are for guidance only. Dimensions stated are within a tolerance of plus or minus Somm. Overall dimensions are usually stated and there may be projections into these. With our continual improvement policy we constantly review our designs and specification to ensure we deliver the best product to our customers. Computer generated images not to scale. Finishes and materials may vary and landscaping is illustrative only. Kitchen layouts are indicative only and may change. To confirm specific details on our homes please ask your Sales Executive. December 2020.

