# Falcons Place Scunthorpe







## Falcons Place Scunthorpe

### A collection of 2, 3 & 4 bedroom homes in a pretty rural area.

In a scenic location close to open green spaces, yet near the vibrant town of Scunthorpe, these new homes are perfect for buyers of all kinds.

Nearby are a supermarket, convenience stores, post office, pharmacy, pubs & takeaways. Parents will also be pleased to find schools for all ages rated highly by Ofsted close by.

For a relaxing day out, Ashby Ville Nature Reserve, the Pink Pig Farm & Normanby Hall Country Park are ideal.

Commuting by road is simple, with the M180 motorway connecting to the M1 & A1(M) via the M18 for travel to Leeds, Sheffield, Nottingham & Leicester.

Scunthorpe station, meanwhile, is a 9 minute drive, for services to Sheffield & Manchester.

For air travel, Humberside Airport is just 20 minutes away by car.





Existing Development

### Falcons Place Scunthorpe

### Development layout

4 be	droom home		
•	The Aslin		
•	The Mylne		
3 be	droom home		
•	The Eveleigh		
	The Mountford		
2 be	droomhome		
•	The Harcourt		
	Affordable Home	S	
bc	Affordable Home	S	garage entra

Not to scale. Trees and landscaping are indicative only and may alter during construction. The trees, shrubs and gardens shown are illustrative only. Finishes and materials may vary from those shown here. Please ask your Sales consultant for specific details.



## Around the local neighbourhood



Distances shown are by road (Source: Google). Fastest journey times are shown (Source: National Rail Enquiries). 1345083/May 2021.

### lindenhomes.co.uk/falconsplace

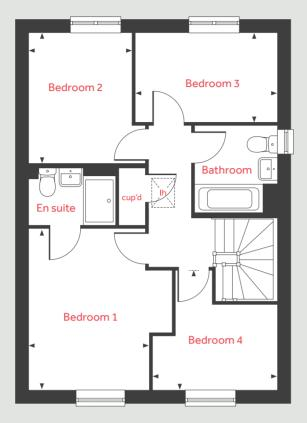




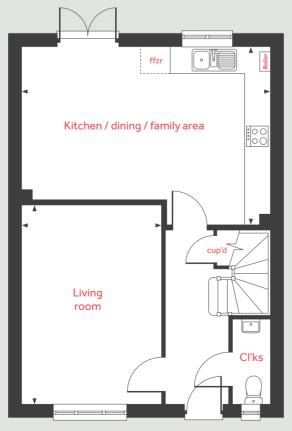
# The Mylne

4 bedroom home





### Ground floor



## The Mylne 4 bedroom home

#### **Ground floor**

Living room	
4.83m x 3.39m	15'10" × 11'1"
Kitchen / dining / fan	nily area
6.04m x 4.37m	19'9" × 14'4"

### First floor

Bedroom 1	
3.95m x 3.46m	12'11" × 11'4"
Bedroom 2	
3.20m x 2.57m	10'6" × 8'5"
Bedroom 3	
3.39m x 2.20m	11'1" × 7'3"
Bedroom 4	
3.10m x 2.10m	10'2" × 6'11"

lh	loft hatch	ffzr integr	ated fridge freezer
cup'd	cupboard	∢ ►	measuring points

Please note, floorplans and dimensions are taken from architectural drawings and are for guidance only. Dimensions stated are within a tolerance of plus or minus 50mm. Overall dimensions are usually stated and there may be projections into these. With our continual improvement policy we constantly review our designs and specification to ensure we deliver the best product to our customers. Computer generated images not to scale. Finishes and materials may vary and landscaping isillustrative only. Kitchen layouts are indicative only and may change. To confirm specific details on our homes please ask your Sales consultant. 1345083/May 2021.

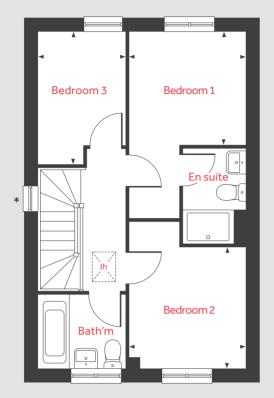


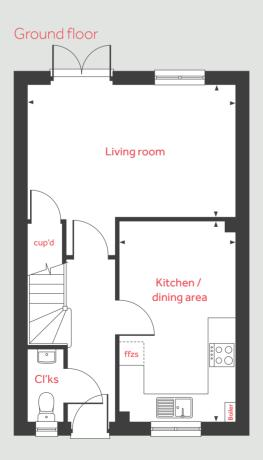


## The Eveleigh

3 bedroom home







### The Eveleigh 3 bedroom home

#### **Ground floor**

Living room	
4.98m x 3.20m	16'4" × 10'6"
Kitchen / dining area	
4.78m x 2.80m	15'8"×9'2"

#### First floor

Bedroom 1	
2.78m x 2.72m	9'1"×8'11"
Bedroom 2	
2.90m x 2.78m	9'6"×9'1"
Bedroom 3	
3.20m x 2.12m	10'6" × 6'11"

lh	loft hatch	ffzs	fridge freezer space
cup'd	cupboard	∢ ►	measuring points

Please note, floorplans and dimensions are taken from architectural drawings and are for guidance only. Dimensions stated are within a tolerance of plus or minus 50mm. Overall dimensions are usually stated and there may be projections into these. With our continual improvement policy we constantly review our designs and specification to ensure we deliver the best product to our customers. Computer generated images not to scale. Finishes and materials may vary and landscaping isillustrative only. Kitchen layouts are indicative only and may change. To confirm specific details on our homes please ask your Sales consultant. 1345083/May 2021.

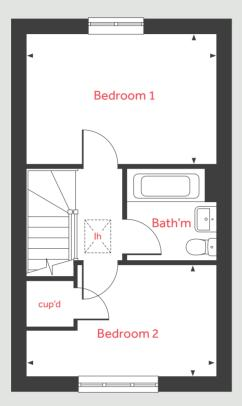




## The Harcourt

2 bedroom home







### The Harcourt 2 bedroom home

#### **Ground floor**

Living room	
4.08m x 2.75m	13'4" × 9'0"
Kitchen / dining area	
4.56m x 2.00m	14'11" × 6'7"
4.08m x 2.75m Kitchen / dining area	10 1 / 0 0

### **First floor**

Bedroom 1	
4.08m x 2.84m	13'4" × 9'4"
Bedroom 2	
4.08m x 2.41m	13'4" × 7'11"

lh	loft hatch	ffzs	fridge freezer space
cup'd	cupboard	◀ ►	measuring points

Please note, floorplans and dimensions are taken from architectural drawings and are for guidance only. Dimensions stated are within a tolerance of plus or minus 50mm. Overall dimensions are usually stated and there may be projections into these. With our continual improvement policy we constantly review our designs and specification to ensure we deliver the best product to our customers. Computer generated images not to scale. Finishes and materials may vary and landscaping is illustrative only. Kitchen layouts are indicative only and may change. To confirm specific details on our homes please ask your Sales consultant. 1345083/May 2021.

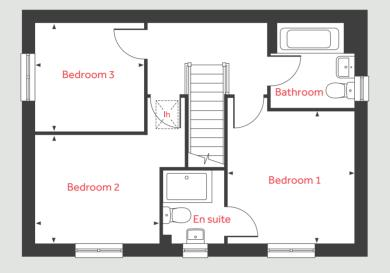




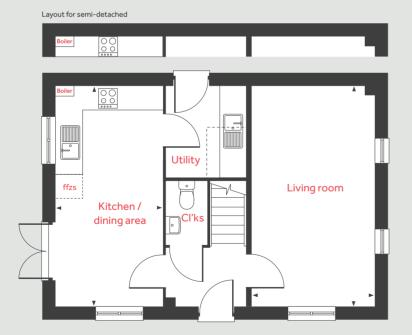
## The Mountford

3 bedroom home





### Ground floor



### The Mountford 3 bedroom home

#### Ground floor

Living room	
5.59m x 3.11m	18'4" x 10'2"
Kitchen / dining area	
5.59m x 2.70m	18'4"×8'10"

### First floor

Bedroom 1	
3.36m x 3.19m	11'0" × 10'5"
Bedroom 2	
3.15m x 2.75m	10'4" × 9'0"
Bedroom 3	
2.76m x 2.76m	9'0" × 9'0"

lh	loft hatch	◄ ►	measuring points
ffzs	fridge freezer space		reduced ceiling height

Please note, floorplans and dimensions are taken from architectural drawings and are for guidance only. Dimensions stated are within a tolerance of plus or minus 50mm. Overall dimensions are usually stated and there may be projections into these. With our continual improvement policy we constantly review our designs and specification to ensure we deliver the best product to our customers. Computer generated images not to scale. Finishes and materials may vary and landscaping is illustrative only. Kitchen layouts are indicative only and may change. To confirm specific details on our homes please ask your Sales consultant. 1345083/May 2021.



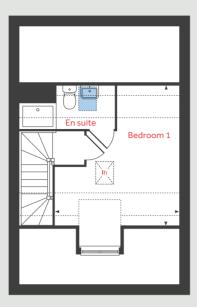


## The Aslin

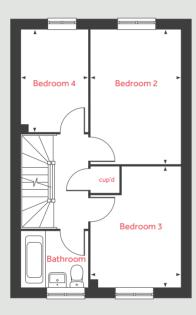
4 bedroom home



### Second floor



### First floor



### Ground floor



### The Aslin 4 bedroom home

#### **Ground floor**

Living room	
4.98m x 3.21m	16'4" × 10'6"
Kitchen / dining area	
4.78m x 2.80m	15'8"×9'2"

### First floor

Bedroom 2	
4.21m x 2.80m	13'9"×9'2"
Bedroom 3	
3.78m x 2.80m	12'5" x 9'2"
Bedroom 4	
3.20m x 2.10m	10'6" × 7'0"

### Second floor

Bedroom 1 4.23m x 3.89m

14'1" x 12'9"

velux window		loft hatch	lh
reduced ceiling height		cupboard	cup'd
measuring points	◄ ►	fridge freezer space	ffzs

Please note, floorplans and dimensions are taken from architectural drawings and are for guidance only. Dimensions stated are within a tolerance of plus or minus 50mm. Overall dimensions are usually stated and there may be projections into these. With our continual improvement policy we constantly review our designs and specification to ensure we deliver the best product to our customers. Computer generated images not to scale. Finishes and materials may vary and landscaping isillustrative only. Kitchen layouts are indicative only and may change. To confirm specific details on our homes please ask your Sales consultant. 1345083/May 2021.





## Specification

We give you so much more



## **Specification**

### We give you so much more

Each home will be independently surveyed during construction by the NHBC, who will issue their 10 year warranty certificate on completion of the home.	2 bedroom	The Harcourt	3 bedroom	The Eveleigh	The Mountford	4 bedroom	The Aslin	The Mylne
Kitchen								
Symphony Koncept range kitchen with laminate worktop		•			•			•
Stainless steel sink and drainer (single bowl) with chrome mixer tap		•		•	•		-	•
Stainless steel sink and drainer (single bowl) with chrome mixer tap in utility					•			
Indesit hob (60cm) with Indesit built-in single under oven, with stainless steel splashback and integrated silver hood.		•		•				
Indesit hob (60 cm) with built-in single under oven, with stainless steel splashback and 60cm stainless steel chimney hood.								•
White pendant light holder		•			•			•
Fridge/ freezer space								
Space for integrated dishwasher with plumbing and electrics								
Space for washing machine with plumbing and electrics in kitchen		•						-
Space for washing machine with plumbing and electrics in utility								
Bathroom, en suite(s)								
Ideal Standard contemporary white Tempo sanitary ware								•
Ideal Standard close coupled WC to cloakroom								
Ideal Standard low profile shower tray with glass enclosure in ensuite								-
Handheld hair wash attachment in bathroom								
Shower over the bath		•						
Choice of standard Porcelanosa wall tiling (splashback, 450mm height over bath, and full-height to shower cubicle)		•						•
White batten light holder								
Doors & Windows								
Front door with multi-point security locking system and security chain								
PVCu double glazing to windows		•						-
Double glazed PVCu French doors								
Internal ladder door style pre-primed with Brass Satin finish handles								
Paving outside French/bifold door and path to garage personnel door (where applicable)								
Other								
White painted walls and smooth white ceilings								
TV point to lounge and family room (where applicable)	_							
Master telephone socket to lounge and study where applicable	_							
Ideal combi-boiler with Honeywell heating control and room thermostat(s)		-			_		-	-
Ideal system boiler and separate hot water cylinder, with Honeywell heating control and room thermostat(s)								
Thermostatic valves to all radiators (with the exception of rooms with separate thermostat control)					-		_	
Contemporary lantern to front door and wiring only to the rear door		-		-	-		-	-
Mains wired smoke detectors with battery back-up	_	-		-	-		-	-
Battery powered Carbon Monoxide detector (wall mounted) to be provided for each floor	_	-			-		-	-
Power and lighting to garage (where in curtilage of the plot)		-		-	_		-	-
Enclosed fenced rear garden, and garden gate (where applicable).	-	-			-		-	-
Enclosed renced rear garden, and garden gate (where applicable).	-	-		-			-	-
	-				-		-	
First two years' customer service support from Linden Homes								

#### The specification shown is correct at the time of production. Linden Homes is continually reviewing and updating the specification on all house/apartment types and therefore reserves the right to change specification details. Photographs depict typical Linden Homes interiors and may include optional upgrades. For full details regarding the current specification and finishes, please speak to our sales consultant.

## Linden HOMES