Hubbard's Walk



www.consumercode.co.uk





Hubbard's Walk Louth

A collection of 2, 3 & 4 bedroom homes in a quaint rural area.

Looking for a new build home that lets you get away from it all but still has a sense of community and all the essentials you need to get by during the day to day? Linden Homes' Hubbard's Walk new housing development in Louth should tick all your boxes.

In Louth, find a wide range of independent shops, a market, plus plenty of rustic pubs perfect for whiling away an evening or enjoying a delicious Sunday lunch.

The town has lots of sports and leisure options as well, and sights like Hubbard's Hills park within walking distance.

Our new homes in Louth have a wide range of options available in terms of schooling, with plenty of highly rated institutions nearby.

The town is located close to the A16 main road, which runs from Grimsby in the north (40 minutes) to Boston in the south (50 minutes), while if you head across the Lincolnshire Wolds and join the A46 or A158, you can get to Lincoln within 45 minutes.

If you wish to use public transport from Louth, bus services run frequently until 7pm to Grimsby, Skegness, Lincoln and Mablethorpe. Trains can be caught from Market Rasen, Skegness and Grimsby, heading out from the wider region





Development layout

4 bedroom home

	The Leverton
•	The Mylne

3 bedroom home

•	The Mountford
	The Elmslie

2 bedroom home

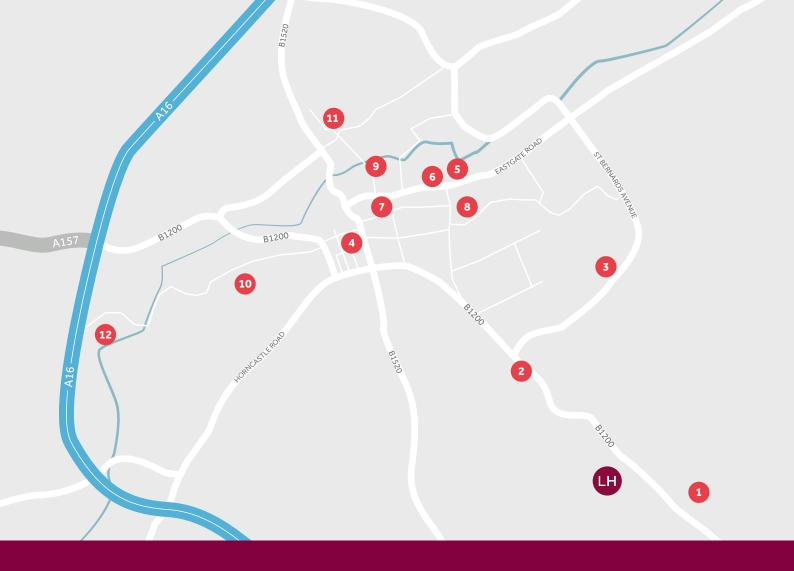
The Harcourt

Pre-sold homes

bc	bin collection point	•	garage entrance
SS	sub station	v	visitor parking space

Subject to change, we reserve the right to amend as necessary without notice. This does not constitute or form any part of a contract or sale. Information correct at time of going to print, March 2023.

Not to scale. Trees and landscaping are indicative only and may alter during construction. The trees, shrubs and gardens shown are illustrative only. Finishes and materials may vary from those shown here. Please ask your Sales consultant for specific details.



Around the local neighbourhood



Distances shown are by road (Source: Google). Fastest journey times are shown (Source: National Rail Enquiries). 1345083/May 2021.

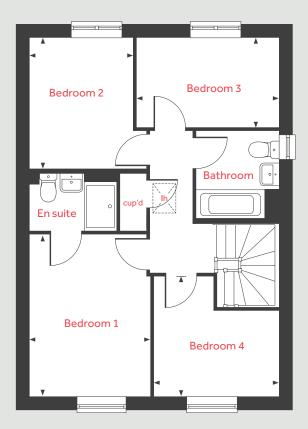
lindenhomes.co.uk/hubbardswalk



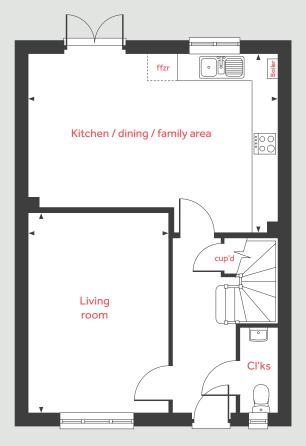


The Mylne 4 bedroom home





Ground floor



The Mylne 4 bedroom home

Ground floor

Living room		
4.83m x 3.39m	15'10" × 11'1"	
Kitchen / dining / family area		
6.04m x 4.37m	19'9" × 14'4"	

First floor

Bedroom 1	
3.95m x 3.46m	12'11" × 11'4"
Bedroom 2	
3.20m x 2.57m	10'6" x 8'5"
Bedroom 3	
3.39m x 2.20m	11'1" × 7'3"
Bedroom 4	
3.10m x 2.10m	10'2" × 6'11"

lh	loft hatch	ffzr	fridge freezer space
cup'd	cupboard	◄ ►	measuringpoints

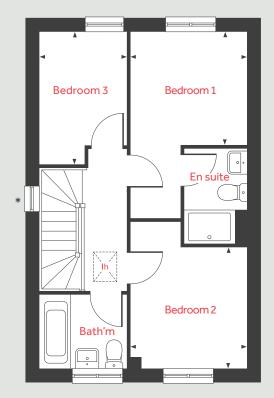
The illustrations shown are computer generated impressions of how the property may look and are indicative only. External details or finishes may vary on individual plots and homes may be built in either detached or attached styles depending on the development layout. Exact specifications, window styles and whether a property is left or right handed may differ from plot to plot. Please speak to our sales consultant for specific plot details.

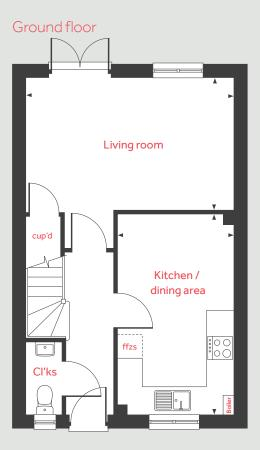




The Eveleigh 3 bedroom home







The Eveleigh 3 bedroom home

Ground floor

Living room	
4.98m x 3.20m	16'4" × 10'6"
Kitchen / dining area	
4.78m x 2.80m	15'8" x 9'2"

First floor

Bedroom 1	
2.78m x 2.72m	9'1"×8'11"
Bedroom 2	
2.90m x 2.78m	9'6"×9'1"
Bedroom 3	
3.20m x 2.12m	10'6"×6'11"

lh	loft hatch	ffzs	fridge freezer space
cup'd	cupboard	◄ ►	measuringpoints

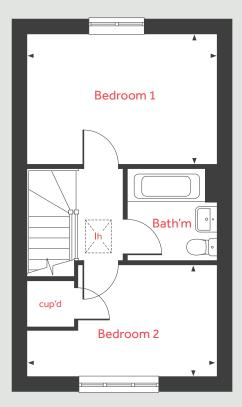
The illustrations shown are computer generated impressions of how the property may look and are indicative only. External details or finishes may vary on individual plots and homes may be built in either detached or attached styles depending on the development layout. Exact specifications, window styles and whether a property is left or right handed may differ from plot to plot. Please speak to our sales consultant for specific plot details.





The Harcourt 2 bedroom home







The Harcourt 2 bedroom home

Ground floor

Livingroom	
4.08m x 2.75m	13'4" × 9'0"
Kitchen / dining area	
4.56m x 2.00m	14'11" × 6'7"

First floor

Bedroom 1	
4.08m x 2.84m	13'4" × 9'4"
Bedroom 2	
4.08m x 2.41m	13'4" × 7'11"

lh	loft hatch	ffzs	fridge freezer space
cup'd	cupboard	∢ ►	measuringpoints

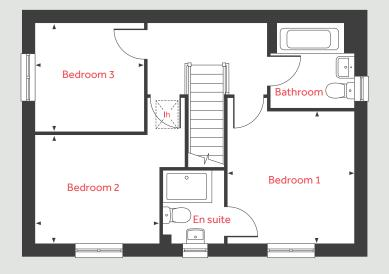
The illustrations shown are computer generated impressions of how the property may look and are indicative only. External details or finishes may vary on individual plots and homes may be built in either detached or attached styles depending on the development layout. Exact specifications, window styles and whether a property is left or right handed may differ from plot to plot. Please speak to our sales consultant for specific plot details.



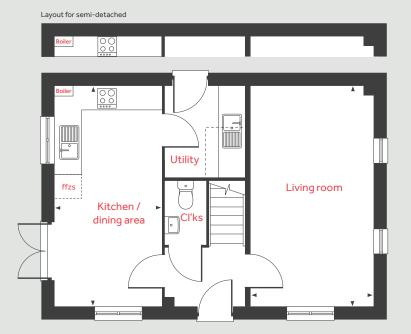


The Mountford 3 bedroom home





Ground floor



The Mountford 3 bedroom home

Ground floor

Living room	
5.59m x 3.11m	18'4" × 10'2"
Kitchen / dining area	
5.59m x 2.70m	18'4"×8'10"

First floor

Deducer 1	
Bedroom 1	
3.36m x 3.19m	11'0" × 10'5"
Bedroom 2	
3.15m x 2.75m	10'4"×9'0"
Bedroom 3	
2.76m x 2.76m	9'0"×9'0"

lh	loft hatch	◄ ►	measuringpoints
ffzs	fridge freezer space		reduced ceiling height

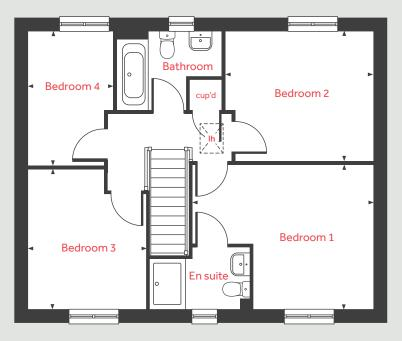
The illustrations shown are computer generated impressions of how the property may look and are indicative only. External details or finishes may vary on individual plots and homes may be built in either detached or attached styles depending on the development layout. Exact specifications, window styles and whether a property is left or right handed may differ from plot to plot. Please speak to our sales consultant for specific plot details.





The Leverton 4 bedroom home







The Leverton 4 bedroom home

Ground floor	
Kitchen 3 24m x 2 80m	10' 7" × 9' 2"
Sitting room	107 X 5 2
4.81m x 3.39m	15'9"×11'1"
Dining area 3.91m x 2.81m	12'10"×9'2"
Study	4414# FL44#
3.39m x 1.82m	11' 1" × 5' 11"
First floor	
Bedroom 1	
4.40m x 3.49m	14′5″×11′5″
Bedroom 2	
3.59m x 3.15m	11'9"×10'4"

5.55111×5.15111	11 5 × 10 4
Bedroom 3 3.38m x 2.88m	11'1"×9'5"
Bedroom 4 3.26m x 2.08m	10' 8" x 6' 10"

h	hob	lh	loft hatch
ovn	oven	cup'd	cupboard
ffzr	fridge freezer space	<≻	measuring points

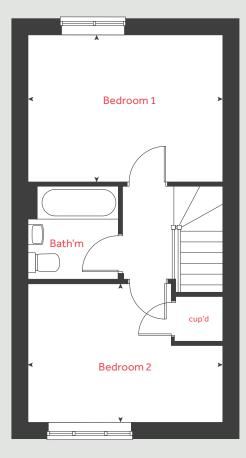
The illustrations shown are computer generated impressions of how the property may look and are indicative only. External details or finishes may vary on individual plots and homes may be built in either detached or attached styles depending on the development layout. Exact specifications, window styles and whether a property is left or right handed may differ from plot to plot. Please speak to our sales consultant for specific plot details.

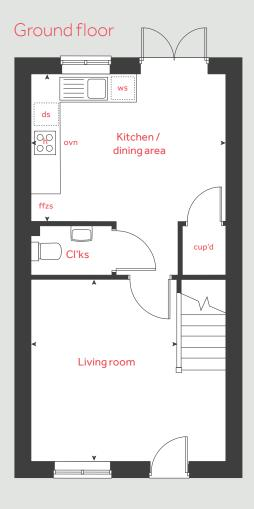




The Hardwick 2 bedroom home







The Hardwick 2 bedroom home

Ground floor

Kitchen / dining area 4.11m x 3.14m	13' 4" × 10' 3"
Living room 4.11m x 3.21m	13' 4" x 10' 5"

First floor

Bedroom 1
4.11m x 3.14m
Bedroom 2
4.11m x 2.84m

13' 4" × 10' 3" 13' 4" × 9' 3"

h	hob	ffzs	fridge freezer space
ovn	oven	cup'd	cupboard
ws	washing machine space	< >	measuring points
ds	dishwasher space		

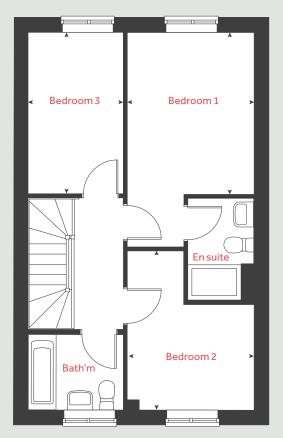
The illustrations shown are computer generated impressions of how the property may look and are indicative only. External details or finishes may vary on individual plots and homes may be built in either detached or attached styles depending on the development layout. Exact specifications, window styles and whether a property is left or right handed may differ from plot to plot. Please speak to our sales consultant for specific plot details.





The Elmslie 3 bedroom home





Ground floor

The Elmslie 3 bedroom home

Ground floor

 Kitchen / dining area

 4.78m x 2.91m
 15' 8" x 9' 6"

 Living room

 5.09m x 3.63m
 16' 9" x 11' 11"

First floor

Bedroom 1 3.66m x 2.86m	12'0"×9'4"
Bedroom 2 2.85m x 2.37m	9' 4" × 7' 9"
Bedroom 3 3.65m x 2.15m	12'0"×7'1"

h	hob	WS	washing machine space
ovn	oven	cup'd	cupboard
ffzs	fridge freezer space	< >	measuring points
ds	dishwasher space		

The illustrations shown are computer generated impressions of how the property may look and are indicative only. External details or finishes may vary on individual plots and homes may be built in either detached or attached styles depending on the development layout. Exact specifications, window styles and whether a property is left or right handed may differ from plot to plot. Please speak to our sales consultant for specific plot details.





Specification

We give you so much more



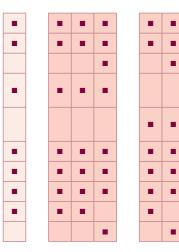
Specification

We give you so much more

Each home will be independently surveyed during construction by the NHBC, who will issue their 10 year warranty certificate on completion of the home.

Linden
HOMES

2 bedroom	The Harcourt	3 bedroom	The Eveleigh	The Elmslie	The Mountford	4 bedroom	The Mylne	The Leverton
-----------	--------------	-----------	--------------	-------------	---------------	-----------	-----------	--------------



•

. . .

. . .

. .

. .


- - -

.

. .

. .

- -



•

.

•

	-	
	-	

-	•	-	
		•	
-	•	-	

	K	itc	he	n
--	---	-----	----	---

Kitchen
Fitted kitchen with laminate worktop
Stainless steel sink and drainer (single bowl) with chrome mixer tap
Stainless steel sink and drainer (single bowl) with chrome mixer tap in utility
Indesit hob (60cm) with Indesit built-in single under oven, with stainless steel splashback and integrated silver hood.
Indesit hob (60 cm) with built-in single under oven, with stainless steel splashback and 60cm stainless steel chimney hood.
White pendant light holder
Fridge/ freezer space
Space for integrated dishwasher with plumbing and electrics
Space for washing machine with plumbing and electrics in kitchen
Space for washing machine with plumbing and electrics in utility
Bathroom, en suite(s)
Ideal Standard contemporary white Tempo sanitary ware
Ideal Standard close coupled WC to cloakroom
Ideal Standard low profile shower tray with glass enclosure in ensuite
Handheld hair wash attachment in bathroom
Shower over the bath
Choice of standard Porcelanosa wall tiling (splashback, 450mm height over bath, and full-height to shower cubicle)
White batten light holder
Doors & Windows
Front door with multi-point security locking system and security chain
PVCu double glazing to windows
Double glazed PVCu French doors
Internal ladder door style pre-primed with Brass Satin finish handles
Paving outside French/bifold door and path to garage personnel door (where applicable)
Other
Walls and ceilings in White matt emulsion
TV point to lounge and family room
Master telephone socket to lounge and study where applicable
Ideal combi-boiler with Honeywell heating control and room thermostat(s)
Thermostatic valves to all radiators (with the exception of rooms with separate thermostat control)
Contemporary lantern to front door and wiring only to the rear door
Mains wired smoke detectors with battery back-up
Battery powered Carbon Monoxide detector (wall mounted) to be provided for each floor
Power and lighting to garage (where in curtilage of the plot)
Enclosed fenced rear garden, and garden gate (where applicable).
NHBC Buildmark cover

The specifications of all our homes is correct at the date of going to print but may be subject to change as necessary and without notice. Please ask your Sales consultant for more information. March 2023.