Bracebridge Manor

Lincoln







Bracebridge Manor Lincoln

An exciting selection of 2, 3 & 4 bedroom homes in the self-contained village of Bracebridge Heath

Bracebridge Manor offers a new collection of family-friendly three and four bedroom homes. The stylish homes, suitable for everyone from first time buyers, young professionals, families and those looking to downsize, are located in the sought-after commuter friendly village of Bracebridge Heath.

Just two miles from historic Lincoln with its landmark Cathedral and Castle, many bars and restaurants, cobbled shopping areas with independent boutiques and home to the famous annual

Christmas market. Bracebridge Manor also benefits from easy access to the A15 to Sleaford and the A607 to Grantham.

But you don't have to travel far to take advantage of the huge on-the-doorstep benefits. A fantastic self-contained village, Bracebridge Heath is well served by a public library, primary school, two churches and doctor's practice as well as numerous food outlets and supermarkets. Bracebridge Heath also has its own local cricket club as well as village sports field offering many activities.

Bracebridge Manor

Bracebridge Heath, Lincoln LN4 2UA | 01522 844081





Bracebridge Manor

Lincoln

Development layout

4 bedroom home

- The Pembroke
- The Leverton
- The Grainger
- The Mylne
- The Aslin
- The Knightley

3 bedroom home

- The Becket
- The Emmett
- The Elmslie
- The Eveleigh

2 bedroom home

- The Glaston
- Affordable housing

bcp bin collection point

pos public open space

Not to scale. Trees and landscaping are indicative only and may alter during construction. The trees, shrubs and gardens shown are illustrative only. Finishes and materials may vary from those shown here. Please see our sales consultant for further details.



Around the local neighbourhood

- 1 Boultham Park & Lake
- 4 British Rail, Lincoln
- 7 Services

- 2 Bracebridge Health & Cricket Club
- 5 London (just under 2hrs by train)
- 8 St John's Primary School

- Bracebridge Health Methodist Church
- 6 Manor Leas Junior Academy
- 9 University of Lincoln

Linden Homes, Yorkshire region
Suite 2/3 Ground Floor, 1175 Thorpe Park, Century Way, Leeds LS15 8ZB. T: 0113 204 4400
Produced by the Vistry Group Design Studio. L1660 DS06278 / 05.23





The Glaston

2 bedroom home

Bracebridge Manor

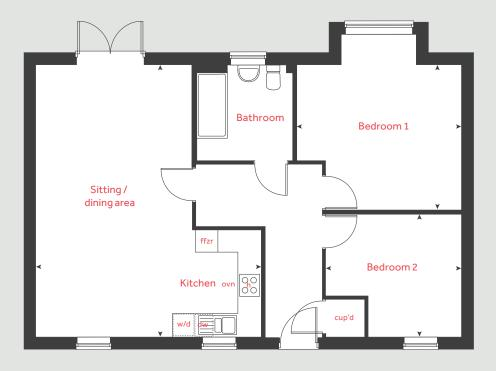
Bracebridge Heath, Lincoln LN4 2UA | 01522 844081



The Glaston

2 bedroom home Homes **48**, **49**, **94** & **95**

Ground floor



Ground floor

Kitchen / sitting / dining area

7.02m x 5.82m 23' 0" x 19' 0"

Bedroom 1

4.26m x 3.76 m 13′ 9″ x 12′ 3″

Bedroom 2

3.50m x 3.17m 11' 4" x 10' 4"

 h
 hob
 ffzr
 fridge freezer

 ovn
 oven
 cup'd
 cupboard

 wd
 washer dryer
 ✓ ➤
 measuring points

 dw
 dishwasher

Please note, floorplans and dimensions are taken from architectural drawings and are for guidance only. Dimensions stated are within a tolerance of plus or minus 50mm. Overall dimensions are usually stated and there may be projections into these. With our continual improvement policy we constantly review our designs and specification to ensure we deliver the best products to our customers. Computer generated images not to scale. Finishes and materials may vary and landscaping is illustrative only. Kitchen layouts are indicative only and may change. To confirm specific details on our homes please see our sales consultant.

Produced by Vistry Group Design Studio.

When you have finished with this leaflet please recycle it. $L1660\,DS05578\,/\,03.23$





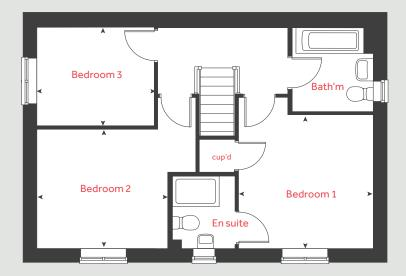
The Becket

3 bedroom home

Bracebridge Manor

Bracebridge Heath, Lincoln LN4 2UA | 01522 844081





Ground floor



The Becket

3 bedroom home

Homes 42, 57, 60, 87, 99, 123, 126 & 128

Ground floor

Kitchen / dining area

5.59m x 2.93m 18' 4" x 9' 7"

Living room

5.59m x 3.33m 18' 4" x 10' 11"

First floor

Bedroom 1

3.40m x 3.36m 11' 2" x 11' 0"

Bedroom 2

3.38m x 3.00m 11' 1" x 9' 10"

Bedroom 3

2.99m x 2.51m 9' 10" x 8' 2"

 h
 hob
 ws
 washing machine space

 ovn
 oven
 cup'd
 cupboard

 ffzs
 fridge freezer space
 ✓ ➤
 measuring points

 ds
 dishwasher space

 Utility door applies to selected plots only. Please see sales consultant for further details.

Please note, floorplans and dimensions are taken from architectural drawings and are for guidance only. Dimensions stated are within a tolerance of plus or minus 50mm. Overall dimensions are usually stated and there may be projections into these. With our continual improvement policy we constantly review our designs and specification to ensure we deliver the best products to our customers. Computer generated images not to scale. Finishes and materials may vary and landscaping is illustrative only. Kitchen layouts are indicative only and may change. To confirm specific details on our homes please see our sales consultant.

 ${\bf Produced\ by\ Vistry\ Group\ Design\ Studio}.$

When you have finished with this leaflet please recycle it. $\label{eq:L1660} L1660\,DS02165\,/\,06.22$





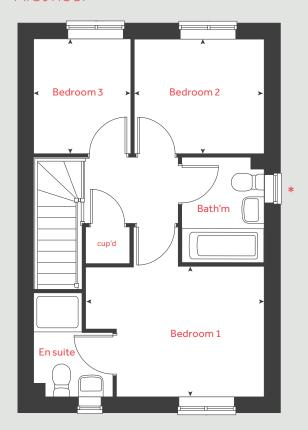
The Emmett

3 bedroom home

Bracebridge Manor

Bracebridge Heath, Lincoln LN4 2UA | 01522 844081





Ground floor



The Emmett

3 bedroom home

Homes 75, 76, 77, 83, 84, 85, 86, 111, 112 & 113

Ground floor

Kitchen / dining room

4.75m x 2.96m 15' 7" x 9' 9"

Living room

4.34m x 3.77m 14' 2" x 12' 4"

First floor

Bedroom 1

3.67m x 2.67m 12' 0" x 8' 9"

Bedroom 2

2.65m x 2.38m 8' 8" x 7' 9"

Bedroom 3

2.38m x 2.01m 7' 9" x 6' 7"

 h
 hob
 ws
 washing machine space

 ovn
 oven
 cup'd
 cupboard

 ffzs
 fridge freezer space
 ✓ ➤
 measuring points

 ds
 dishwasher space

Window applies to selected plots only. Please see sales consultant for further details.

Please note, floorplans and dimensions are taken from architectural drawings and are for guidance only. Dimensions stated are within a tolerance of plus or minus 50mm. Overall dimensions are usually stated and there may be projections into these. With our continual improvement policy we constantly review our designs and specification to ensure we deliver the best products to our customers. Computer generated images not to scale. Finishes and materials may vary and landscaping is illustrative only. Kitchen layouts are indicative only and may change. To confirm specific details on our homes please see our sales consultant.

 ${\bf Produced\ by\ Vistry\ Group\ Design\ Studio}.$

When you have finished with this leaflet please recycle it. $\label{eq:L1660} L1660\,DS02165\,/\,06.22$





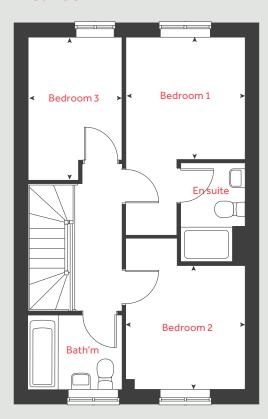
The Eveleigh

3 bedroom home

Bracebridge Manor

Bracebridge Heath, Lincoln LN4 2UA | 01522 844081





Ground floor



The Eveleigh

3 bedroom home

Homes 63, 64, 65, 97, 98, 101, 102, 130 & 131

Ground floor

Kitchen / dining area

4.78m x 2.80m 15' 8" x 9' 2"

Living room

4.98m x 3.19m 16' 4" x 10' 5"

First floor

Bedroom 1

2.77m x 2.71m 9' 1" x 8' 10"

Bedroom 2

2.88m x 2.77m 9' 5" x 9' 1"

Bedroom 3

3.19m x 2.12m 10′ 5″ x 6′ 11″

 h
 hob
 ws
 washing machine space

 ovn
 oven
 cup'd
 cupboard

 ffzs
 fridge freezer space
 ✓ ➤
 measuring points

 ds
 dishwasher space

Please note, floorplans and dimensions are taken from architectural drawings and are for guidance only. Dimensions stated are within a tolerance of plus or minus 50mm. Overall dimensions are usually stated and there may be projections into these. With our continual improvement policy we constantly review our designs and specification to ensure we deliver the best products to our customers. Computer generated images not to scale. Finishes and materials may vary and landscaping is illustrative only. Kitchen layouts are indicative only and may change. To confirm specific details on our homes please see our sales consultant.

 ${\bf Produced\ by\ Vistry\ Group\ Design\ Studio}.$

When you have finished with this leaflet please recycle it. $L1660\,DS02165\,/\,06.22$





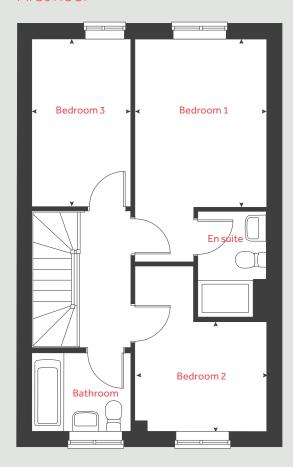
The Elmslie

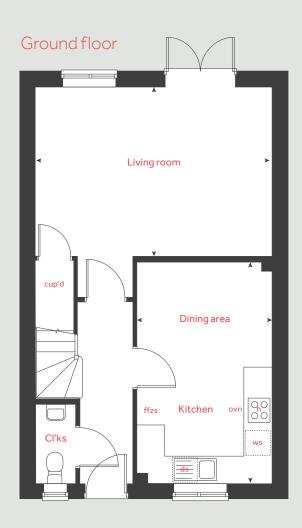
3 bedroom home

Bracebridge Manor

Bracebridge Heath, Lincoln LN4 2UA | 01522 844081







The Elmslie

3 bedroom home

Homes 41, 55, 56, 58, 59, 100, 103, 127 & 129

Ground floor

Kitchen / dining area

4.78m x 2.91m 15′8″ x 9′6″

Living room

5.09m x 3.65m 16' 8" x 12' 0"

First floor

Bedroom 1

3.67m x 2.87m 12' 0" x 9' 5"

Bedroom 2

2.90m x 2.40m 9' 5" x 7' 10"

Bedroom 3

3.65m x 2.15m 12' 0" x 7' 0"

 h
 hob
 ws
 washing machine space

 ovn
 oven
 cup'd
 cupboard

 ffzs
 fridge freezer space
 ✓ ➤
 measuring points

 ds
 dishwasher space

Please note, floorplans and dimensions are taken from architectural drawings and are for guidance only. Dimensions stated are within a tolerance of plus or minus 50mm. Overall dimensions are usually stated and there may be projections into these. With our continual improvement policy we constantly review our designs and specification to ensure we deliver the best products to our customers. Computer generated images not to scale. Finishes and materials may vary and landscaping is illustrative only. Kitchen layouts are indicative only and may change. To confirm specific details on our homes please see our sales consultant.

 ${\bf Produced\ by\ Vistry\ Group\ Design\ Studio}.$

When you have finished with this leaflet please recycle it. $L1660\,DS02165\,/\,06.22$





The Mylne

4 bedroom home

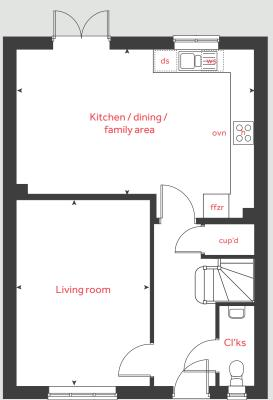
Bracebridge Manor

Bracebridge Heath, Lincoln LN4 2UA | 01522 844081





Ground floor



The Mylne

4 bedroom home

Homes 80, 88, 89, 91, 92, 124 & 125

Ground floor

Kitchen / dining / family area

6.04m x 4.37m 19' 9" x 14' 4"

Living room

4.85m x 3.39m 15' 9" x 11' 1"

First floor

Bedroom 1

3.93m x 3.45m 12' 11" x 11' 3"

Bedroom 2

3.20m x 2.57m 10′ 6″ x 8′ 5″

Bedroom 3

3.38m x 2.22m 11' 1" x 7' 3"

Bedroom 4

3.10m x 2.83m 10′ 2″ x 9′ 3″

 h
 hob
 ws
 washing machine space

 ovn
 oven
 cup'd
 cupboard

 ffzr
 fridge freezer
 ✓ ➤
 measuring points

 ds
 dishwasher space

Please note, floorplans and dimensions are taken from architectural drawings and are for guidance only. Dimensions stated are within a tolerance of plus or minus 50mm. Overall dimensions are usually stated and there may be projections into these. With our continual improvement policy we constantly review our designs and specification to ensure we deliver the best products to our customers. Computer generated images not to scale. Finishes and materials may vary and landscaping is illustrative only. Kitchen layouts are indicative only and may change. To confirm specific details on our homes please see our sales consultant.

 ${\bf Produced\ by\ Vistry\ Group\ Design\ Studio}.$

When you have finished with this leaflet please recycle it. $L1660\,DS02165\,/\,06.22$





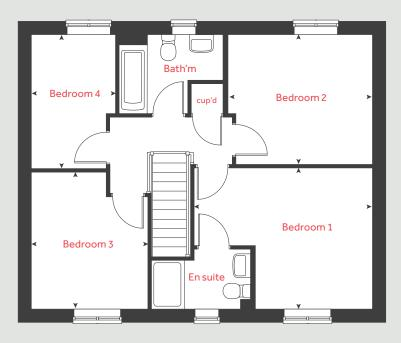
The Leverton

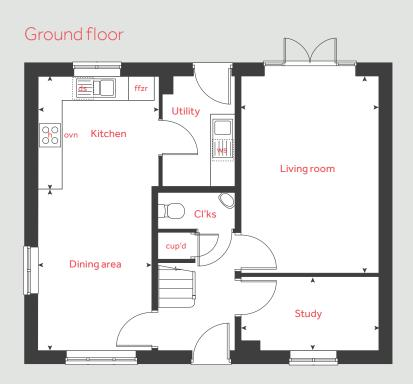
4 bedroom home

Bracebridge Manor

Bracebridge Heath, Lincoln LN4 2UA | 01522 844081







The Leverton

4 bedroom home Home **109**

Ground floor

Kitchen

2.99m x 2.72m 9' 9" x 8' 9"

Dining area

4.02m x 2.81m 13′ 1″ x 9′ 2″

Living room

4.80m x 3.39m 15' 9" x 11' 1"

Study

3.39m x 1.82m 11' 1" x 5' 11"

First floor

Bedroom 1

4.39m x 3.47m 14' 4" x 11' 4"

Bedroom 2

3.58m x 3.15m 11' 9" x 10' 4"

Bedroom 3

3.36m x 2.87m 11' 0" x 9' 5"

Bedroom 4

3.26m x 2.07m 10' 8" x 6' 9"

h hob cup'd cupboard
ovn oven ✓ ► measuring points
ffzr fridge freezer

 Utility door applies to selected plots only. Please see sales consultant for further details.

Please note, floorplans and dimensions are taken from architectural drawings and are for guidance only. Dimensions stated are within a tolerance of plus or minus 50mm. Overall dimensions are usually stated and there may be projections into these. With our continual improvement policy we constantly review our designs and specification to ensure we deliver the best products to our customers. Computer generated images not to scale. Finishes and materials may vary and landscaping is illustrative only. Kitchen layouts are indicative only and may change. To confirm specific details on our homes please see our sales consultant.

Produced by Vistry Group Design Studio.

When you have finished with this leaflet please recycle it. $\label{eq:L1660} L1660\,DS02165\,/\,06.22$





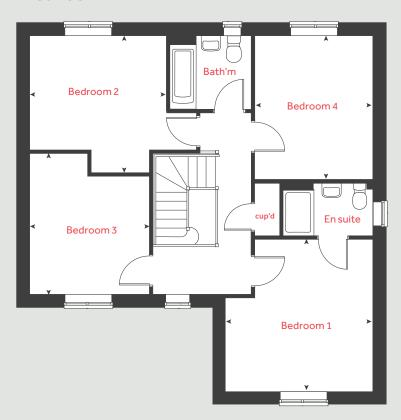
The Grainger

4 bedroom home

Bracebridge Manor

Bracebridge Heath, Lincoln LN4 2UA | 01522 844081





Ground floor | Witchen / dining room | Cl'ks | Cl'ks

The Grainger

4 bedroom home Homes **70**, **106** & **107**

Ground floor

Kitchen / dining room

5.88m x 3.62m 19' 3" x 11' 10"

Living room

4.39m x 3.90m 14' 4" x 12' 9"

First floor

Bedroom 1

4.01m x 3.90m 13' 2" x 12' 9"

Bedroom 2

3.70m x 3.58m 12' 1" x 11' 9"

Bedroom 3

3.65m x 3.17m 11′ 1″ x 10′ 5″

Bedroom 4

3.81m x 3.11m 12′ 6″ x 10′ 2″

 h
 hob
 ffzr
 fridge freezer

 ovn
 oven
 cup'd
 cupboard

 ws
 washing machine space
 ✓ ➤
 measuring points

 ds
 dishwasher space

Please note, floorplans and dimensions are taken from architectural drawings and are for guidance only. Dimensions stated are within a tolerance of plus or minus 50mm. Overall dimensions are usually stated and there may be projections into these. With our continual improvement policy we constantly review our designs and specification to ensure we deliver the best products to our customers. Computer generated images not to scale. Finishes and materials may vary and landscaping is illustrative only. Kitchen layouts are indicative only and may change. To confirm specific details on our homes please see our sales consultant.

Produced by Vistry Group Design Studio.

When you have finished with this leaflet please recycle it. $\label{eq:L1660} L1660\,DS02165\,/\,06.22$





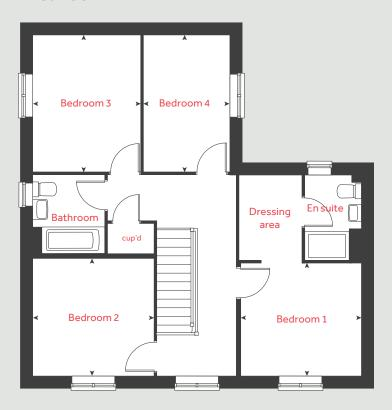
The Knightley

4 bedroom home

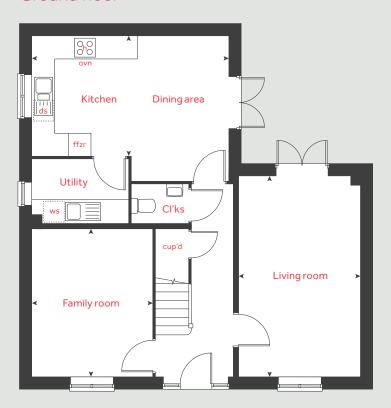


Bracebridge Heath, Lincoln LN4 2UA | 01522 844081





Ground floor



The Knightley

4 bedroom home

Homes 35, 73, 74, 90, 96, 108, 110, 119, 122 & 103

Ground floor

Kitchen / dining area

5.25m x 3.85m 17' 2" x 12' 8"

Living room

5.36m x 3.22m 17' 7" x 10' 7"

Family room

3.93m x 3.21m 12' 10" x 10' 5"

First floor

Bedroom 1

3.21m x 2.98m 10′ 6″ x 9′ 9″

Bedroom 2

3.21m x 3.14m 10′ 6″ x 10′ 3″

Bedroom 3

3.62m x 2.87m 11' 10" x 9' 5"

Bedroom 4

3.62m x 2.29m 11' 10" x 7' 6"

 h
 hob
 ffzr
 fridge freezer

 ovn
 oven
 cup'd
 cupboard

 ws
 washing machine space
 ✓ ➤
 measuring points

 ds
 dishwasher space

Please note, floorplans and dimensions are taken from architectural drawings and are for guidance only. Dimensions stated are within a tolerance of plus or minus 50mm. Overall dimensions are usually stated and there may be projections into these. With our continual improvement policy we constantly review our designs and specification to ensure we deliver the best products to our customers. Computer generated images not to scale. Finishes and materials may vary and landscaping is illustrative only. Kitchen layouts are indicative only and may change. To confirm specific details on our homes please see our sales consultant.

 ${\bf Produced\ by\ Vistry\ Group\ Design\ Studio}.$

When you have finished with this leaflet please recycle it. $L1660\,DS02165\,/\,06.22$

